

FINANCIAL STATEMENTS
June 30, 2021

Table of Contents _____

ST. LAWRENCE-LEWIS COUNTIES BOCES

INDEPE	ENDENT AUDITOR'S REPORT	1
	GEMENT'S DISCUSSION AND ANALYSIS	
	ED BASIC FINANCIAL STATEMENTS	
	STATEMENT OF NET POSITION - GOVERNMENTAL ACTIVITIES	
	STATEMENT OF ACTIVITIES AND CHANGES IN NET POSITION - GOVERNMENTAL ACTIVITIES	
F	BALANCE SHEET – GOVERNMENTAL FUNDS	
	RECONCILIATION OF GOVERNMENTAL FUNDS BALANCE SHEET TO STATEMENT OF	24
S	STATEMENT OF REVENUES, EXPENDITURES, AND CHANGES IN FUND BALANCES – GOVERNMENTAL FUNDS	26
F	RECONCILIATION OF GOVERNMENTAL FUNDS STATEMENT OF REVENUES, EXPENDITURES, AND CHANGES IN FUND BALANCES TO STATEMENT OF ACTIVITIES	27
S	STATEMENT OF FIDUCIARY NET POSITION	
	STATEMENT OF CHANGES IN FIDUCIARY NET POSITION	
	NOTES TO AUDITED BASIC FINANCIAL STATEMENTS	
	RED SUPPLEMENTARY INFORMATION	
	SCHEDULE OF CHANGES IN THE BOCES' TOTAL OPEB LIABILITY AND RELATED RATIOS	
S	SCHEDULE OF REVENUES, EXPENDITURES, AND CHANGES IN FUND BALANCE – BUDGET (NON-GAAP) BASIS AND ACTUAL – GENERAL FUND	82
S	SCHEDULE OF THE BOCES' PROPORTIONATE SHARE OF THE NET PENSION ASSET (LIABILITY) – NYSLRS PENSION PLAN	84
S	SCHEDULE OF THE BOCES' CONTRIBUTIONS – NYSLRS PENSION PLAN	85
		86
	SCHEDULE OF CHANGE FROM ADOPTED BUDGET TO FINAL BUDGET – GENERAL FUN	
A	ANALYSIS OF ACCOUNT A431 SCHOOL DISTRICTS	

RESOURCES 8	88
NET INVESTMENT IN CAPITAL ASSETS 8	39
EDERAL AWARD PROGRAM INFORMATION9	0
NDEPENDENT AUDITOR'S REPORT ON INTERNAL CONTROL OVER FINANCIAL REPORTING ND ON COMPLIANCE AND OTHER MATTERS BASED ON AN AUDIT OF FINANCIAL TATEMENTS PERFORMED IN ACCORDANCE WITH <i>GOVERNMENT AUDITING STANDARDS</i> 9	
NDEPENDENT AUDITOR'S REPORT ON COMPLIANCE FOR EACH MAJOR PROGRAM AND ON NTERNAL CONTROL OVER COMPLIANCE REQUIRED BY THE UNIFORM GUIDANCE 9	
SCHEDULE OF EXPENDITURES OF FEDERAL AWARDS9	96
NOTES TO SCHEDULE OF EXPENDITURES OF FEDERAL AWARDS9	97
SCHEDULE OF FINDINGS AND QUESTIONED COSTS 9	9



INDEPENDENT AUDITOR'S REPORT

BOARD OF EDUCATION ST LAWRENCE-LEWIS COUNTIES BOCES

Report on the Financial Statements

We have audited the accompanying financial statements of the governmental activities and each major fund of St. Lawrence-Lewis Counties BOCES as of and for the year ended June 30, 2021, and the related notes to the financial statements, which collectively comprise the BOCES' basic financial statements as listed in the table of contents.

Management's Responsibility for the Financial Statements

Management is responsible for the preparation and fair presentation of these financial statements in accordance with accounting principles generally accepted in the United States of America; this includes the design, implementation, and maintenance of internal control relevant to the preparation and fair presentation of financial statements that are free from material misstatement, whether due to fraud or error.

Auditor's Responsibility

Our responsibility is to express opinions on these financial statements based on our audit. We conducted our audit in accordance with auditing standards generally accepted in the United States of America and the standards applicable to financial audits contained in *Government Auditing Standards*, issued by the Comptroller General of the United States. Those standards require that we plan and perform the audit to obtain reasonable assurance about whether the financial statements are free from material misstatement.

An audit involves performing procedures to obtain audit evidence about the amounts and disclosures in the financial statements. The procedures selected depend on the auditor's judgment, including the assessment of the risks of material misstatement of the financial statements, whether due to fraud or error. In making those risk assessments, the auditor considers internal control relevant to the entity's preparation and fair presentation of the financial statements in order to design audit procedures that are appropriate in the circumstances, but not for the purpose of expressing an opinion on the effectiveness of the entity's internal control. Accordingly, we express no such opinion. An audit also includes evaluating the appropriateness of accounting policies used and the reasonableness of significant accounting estimates made by management, as well as evaluating the overall presentation of the financial statements.

We believe that the audit evidence we have obtained is sufficient and appropriate to provide a basis for our audit opinions.

Opinions

In our opinion, the financial statements referred to above present fairly, in all material respects, the respective financial position of the governmental activities and each major fund of the St. Lawrence-Lewis Counties BOCES, as of June 30, 2021, and the respective changes in financial position for the year then ended in accordance with accounting principles generally accepted in the United States of America.

Other Matters

Required Supplementary Information

Accounting principles generally accepted in the United States of America require that the Management's Discussion and Analysis (pages 4-20), Schedule of Changes in the BOCES' Total OPEB Liability and Related Ratios (page 80), Schedule of Revenues, Expenditures, and Changes in Fund Balance – Budget (Non-GAAP) Basis and Actual – General Fund (page 82-83), Schedule of the BOCES' Proportionate Share of the Net Pension Asset (Liability) – NYSLRS Pension Plan (page 84), and Schedule of the BOCES' Contributions – NYSLRS Pension Plan (page 85) be presented to supplement the basic financial statements. Such information, although not a part of the basic financial statements, is required by the Governmental Accounting Standards Board, who considers it to be an essential part of financial reporting for placing the basic financial statements in an appropriate operational, economic, or historical context. We have applied certain limited procedures to the required supplementary information in accordance with auditing standards generally accepted in the United States of America, which consisted of inquiries of management about the methods of preparing the information and comparing the information for consistency with management's responses to our inquiries, the basic financial statements, and other knowledge we obtained during our audit of the basic financial statements. We do not express an opinion or provide any assurance on the information because the limited procedures do not provide us with sufficient evidence to express an opinion or provide any assurance.

Other Information

Our audit was conducted for the purpose of forming opinions on the financial statements that collectively comprise St. Lawrence-Lewis Counties BOCES' basic financial statements. The Schedule of Change from Adopted Budget to Final Budget – General Fund, Analysis of Account A431 School Districts, Schedule of Capital Projects Fund – Project Expenditures and Financing Resources, and Net Investment in Capital Assets (pages 86-89) are presented for purposes of additional analysis and are not a required part of the basic financial statements. The Schedule of Expenditures of Federal Awards (Page 96) is presented for purposes of additional analysis as required by Title 2 U.S. Code of Federal Regulations (CFR) Part 200, Uniform Administrative Requirements, Cost Principles, and Audit Requirements for Federal Awards, and is also not a required part of the basic financial statements.

The Schedule of Change from Adopted Budget to Final Budget – General Fund, Analysis of Account A431 School Districts, Schedule of Capital Projects Fund – Project Expenditures and Financing Resources, Net Investment in Capital Assets (pages 86-89), and the Schedule of Expenditures of Federal Awards (Page 96) are the responsibility of management and were derived from and relate directly to the underlying accounting and other records used to prepare the basic financial statements. Such information has been subjected to the auditing procedures applied in the audit of the basic financial statements and certain additional procedures, including comparing and reconciling such information directly to the underlying accounting and other records used to prepare the basic financial statements or to the basic financial statements themselves, and other additional procedures in accordance with auditing standards generally accepted in the United States of America. In our opinion, the Schedule of Change from Adopted Budget to Final Budget – General Fund, Analysis of Account A431 School Districts, Schedule of Capital Projects Fund – Project Expenditures and Financing Resources, Net Investment in Capital Assets (pages 86-89) and the Schedule of Expenditures of Federal Awards (Page 96) are fairly stated in all material respects in relation to the basic financial statements as a whole.

Other Reporting Required by Government Auditing Standards

In accordance with *Government Auditing Standards*, we have also issued our report dated October 15, 2021 on our consideration of the St. Lawrence-Lewis Counties BOCES' internal control over financial reporting and on our tests of its compliance with certain provisions of laws, regulations, contracts, and grant agreements and other matters. The purpose of that report is solely to describe the scope of our testing of internal control over financial reporting and compliance and the results of that testing, and not to provide an opinion on the effectiveness of the St. Lawrence-Lewis Counties BOCES' internal control over financial reporting or on compliance. That report is an integral part of an audit performed in accordance with *Government Auditing Standards* in considering St. Lawrence-Lewis Counties BOCES' internal control over financial reporting and compliance.

Bours & Company

Watertown, New York October 15, 2021

June 30, 2021

MANAGEMENT'S DISCUSSION AND ANALYSIS

The following is a discussion and analysis of the St. Lawrence-Lewis Board of Cooperative Educational Services (BOCES) financial performance for the fiscal year ended June 30, 2021. This section is a summary of the BOCES' financial activities based on currently known facts, decisions, or conditions. It is also based on both the government-wide and fund-based financial statements. The results of the current year are discussed in comparison with the prior year, with an emphasis placed on the current year. This section is only an introduction and should be read in conjunction with the BOCES' financial statements, which immediately follow this section.

ORGANIZATIONAL PURPOSE AND DETAILED MISSION

The BOCES is formed, pursuant to New York State Education Law, by two or more school districts and a supervisory district for the purpose of providing various educational services on a cooperative or shared basis which services would either be economically unfeasible or duplicative for each school district to provide for itself. The State Legislature created Boards of Cooperative Educational Services in 1948 to operate as an extension of the public-school system.

This BOCES is a cooperative association of eighteen school districts, encompassing a land area of over 2,500 square miles in Upstate New York with administration offices located in the Village of Canton.

Member school districts participate in specific programs and services on a cost-sharing basis. In addition, they are eligible for state aid for all services they contract. The services that BOCES offers cover a wide spectrum of public education:

- Consolidated educational services and shared personnel, such as occupational and physical therapists;
- Specialized curriculum, including career and technical education courses, and curriculum development;
- Administrative support personnel;
- Technological support, such as the distance learning network, which uses fiber-optic cables to electronically connect school districts for audiovisual communication;
- Regional planning and coordination, which includes services such as the School Library System (an automated, computerized interlibrary loan system), and other programs and events, including Odyssey of the Mind and grant writing coordination;
- Community resource services, such as programs for mentally and physically handicapped students, career education, and adult GED and job skill courses.

June 30, 2021

ORGANIZATIONAL PURPOSE AND DETAILED MISSION -

Continued

One of the unique aspects of the BOCES operation is the high degree of client representation in planning and decision-making. This involvement assures that new services are developed to meet the specific needs of the component schools while maintaining efficiency and allow school districts to utilize state BOCES aid.

The component school districts that comprise the BOCES are as follows:

Brasher Falls Hammond Massena
Canton Harrisville Morristown
Clifton-Fine Hermon-DeKalb Norwood-Norfolk
Colton-Pierrepont Heuvelton Ogdensburg

Edwards-Knox Lisbon Parishville-Hopkinton

Gouverneur Madrid-Waddington Potsdam

FINANCIAL HIGHLIGHTS

The BOCES' total net position of governmental activities decreased \$11,103,009 during the fiscal year ended June 30, 2021, which represents a 5.71% decrease in net position from fiscal year ended June 30, 2020. The majority of this decrease can be attributed to the net expense related to the BOCES' postemployment benefit obligation and related deferred outflows/inflows of resources.

Overall expenditures of \$100,662,601 exceeded revenues of \$74,066,057 by \$25,596,544 in the governmental fund financial statements.

On October 9, 2018, voters approved a \$43,500,000 capital project for additions and reconstruction of the BOCES career and technical education centers. A total of \$30,918,957 was expended in the Capital Projects Fund in 2020-2021 for work on the first phase.

The fund balance of the BOCES has increased to \$13,290,271 in 2021 from \$358,983 in 2020. A majority of this increase can be attributed to the capital project fund where financing has been finalized on the project.

Among major funds, the General Fund had \$69,782,258 in revenues compared to \$66,078,922 in expenditures in fiscal year 2021. The General Fund also reported a net transfer out to the Capital Projects Fund of \$100,000. The General Fund does not retain operating surplus and any excess monies are refunded in the subsequent fiscal year to the component school districts. The amount to be refunded for fiscal year 2021 is \$3,666,286, which is a decrease of \$819,104 from fiscal year 2020.

June 30, 2021

OVERVIEW OF THE FINANCIAL STATEMENTS

This annual report consists of three parts: MD&A (this section), the audited basic financial statements, and required supplementary information. The basic financial statements include two kinds of statements that present different views of the BOCES.

The first two statements are *BOCES-wide* financial statements that provide both short-term and long-term information about the BOCES' overall financial status.

The remaining statements are *fund financial statements* that focus on *individual parts* of the BOCES, reporting the BOCES' operations in *more detail* than the BOCES-wide statements. The fund financial statements concentrate on the BOCES' most significant funds with all other non-major funds listed in total in one column. The BOCES did not have any non-major funds in the current fiscal year.

The *governmental funds statements* tell how basic services such as regular and special education were financed in the *short term* as well as what remains for future spending.

Fiduciary funds statements provide information about the financial relationships in which the BOCES acts solely as a *trustee* or *agent* for the benefit of others.

The financial statements also include notes that explain some of the information in the statements and provide more detailed data. The statements are followed by a section of required supplementary information that further explains and supports the financial statements with comparison of the BOCES' budget for the year.

Figure A-1 summarizes the major features of the BOCES' financial statements, including the portion of the BOCES activities they cover and the types of information they contain. The remainder of this overview section of MD&A highlights the structure and contents of each of the statements.

June 30, 2021

OVERVIEW OF THE FINANCIAL STATEMENTS - Continued

Table A-1	Major Features of t	the BOCES-Wide and Fund	Financial Statement			
		Fund Financi	al Statements			
	BOCES-Wide	Governmental Funds	Fiduciary Funds			
Scope	Entire BOCES (except	The activities of the BOCES				
	fiduciary funds)	that are not fiduciary, such	BOCES administers			
		as instruction, special	resources on behalf of			
		education and building	someone else, such as			
		maintenance	Medical Plan and Workers			
			Compensation Plan			
Required Financial	1. Statement of Net	3. Balance Sheet	5. Statement of Fiduciary			
Statements	Position		Net Position			
	2. Statement of Activities	4. Statement of Revenues,	6. Statement of Changes in			
		Expenditures and Changes	Fiduciary Net Position			
		in Fund Balance				
Accounting Basis and	Accrual accounting and	Modified accrual accounting	Accrual accounting and			
Measurement Focus	economic resources focus	and current financial focus	economic focus			
Type of Asset /	All assets and liabilities,	Generally, assets expected	All assets and liabilities			
Liability Information	both financial and capital,	to be used up and liabilities	both short-term and long-			
	short term and long-term	that come due during the	term; funds do not currently			
		year or soon thereafter; no	contain capital assets,			
		capital assets or long-term	although they can			
		liabilities included				
Type of Inflow /	All revenues and expenses	Revenues for which cash is	Additions and deductions			
Outflow Information	during the year, regardless	received during or soon	during the year, regardless			
	of when cash is received or	after the end of the year;	of when cash is received or			
	paid	expenditures when goods or	paid			
		services have been received				
		and the related liability is				
		due and payable				
		I.				

BOCES-Wide Statements

The BOCES-wide statements report information about the BOCES as a whole using accounting methods similar to those used by private-sector companies. The statement of net position includes all of the BOCES' assets, deferred outflows of resources, liabilities and deferred inflows of resources. All of the current year's revenues and expenses are accounted for in the statement of activities regardless of when cash is received or paid.

June 30, 2021

OVERVIEW OF FINANCIAL STATEMENTS - Continued

BOCES-Wide Statements - Continued

The two BOCES-wide statements report the BOCES' net position and how they have changed. Net position – the difference between the BOCES' assets and deferred outflows of resources and the BOCES' liabilities and deferred inflows of resources – is one way to measure the BOCES' financial health or position.

Over time, increases or decreases in the BOCES' net position is an indicator of whether its financial position is improving or deteriorating, respectively.

To assess the BOCES' overall health, additional non-financial factors such as changes in the BOCES component districts' finances and the condition of school buildings and other facilities, need to be considered.

In the BOCES-wide financial statements, the BOCES' activities are shown as *Governmental Activities*. Most of the BOCES' basic services are included here, such as occupational and special education, instructional support and administration. Billings to component districts and state formula aid finance most of these activities.

Fund Financial Statements

The fund financial statements provide more detailed information about the BOCES' funds, focusing on its most significant "major" funds – not the BOCES' as a whole. Funds are accounting devices the BOCES' uses to keep track of specific sources of funding and spending on particular programs:

Some funds are required by State law and by bond covenants.

The BOCES establishes other funds to control and to manage money for particular purposes (such as repaying its long-term debts) or to show that it is properly using certain revenues (such as Federal grants).

June 30, 2021

OVERVIEW OF FINANCIAL STATEMENTS - Continued

Fund Financial Statements - Continued

The BOCES has two kinds of funds:

Governmental Funds: Most of the BOCES' basic services are included in governmental funds, which generally focus on (1) how cash and other financial assets can readily be converted to cash flow in and out and (2) the balances left at year end that are available for spending. Consequently, the governmental funds statements provide a detailed short-term view that helps you determine whether there are more or fewer financial resources that can be spent in the near future to finance the BOCES' programs. Because this information does not encompass the additional long-term focus of the BOCES-wide statements, additional information at the bottom of the governmental funds statements explains the relationship (or differences) between them.

Fiduciary Funds: The BOCES is the trustee, or fiduciary, for assets that belong to others, such as the St. Lawrence-Lewis Counties School District Employees Medical and Workers' Compensation Plan assets. The BOCES is responsible for ensuring that the assets reported in these funds are used only for their intended purposes and by those to whom the assets belong. The BOCES excludes these activities from the BOCES-wide financial statements because it cannot use these assets to finance its operations.

FINANCIAL ANALYSIS OF THE BOCES FUNDS AS A WHOLE

Net position may serve over time as a useful indicator of a government's financial condition. In the case of the BOCES, liabilities and deferred inflows exceeded assets and deferred outflows by \$205,429,427 at the close of the most recent fiscal year. This represents a \$11,309,009 decrease in the Statement of Net Position. The overall deficit is largely due to the BOCES other postemployment benefit ("OPEB") liability. As of June 30, 2021, the OPEB liability was \$278,813,365 compared to \$211,310,261 reported at the close of the prior fiscal year.

June 30, 2021

FINANCIAL ANALYSIS OF THE BOCES FUNDS AS A WHOLE -

Continued

The following table presents a condensed statement of net position for the fiscal year ended June 30, 2021 and June 30, 2020, respectively:

Condensed Statement of Net Position

	June 30, 2021	June 30, 2020	% Change
ASSETS			
Current Assets	\$ 43,773,893	\$ 29,219,353	49.81%
Net Pension Asset - Proportionate Share	-	2,994,748	-100.00%
Capital Assets, Net	59,842,598	28,732,339	108.28%
TOTAL ASSETS	\$ 103,616,491	\$ 60,946,440	70.01%
DEFERRED OUTFLOWS OF RESOURCES			
Other Postemployment Benefits	\$ 63,918,874	\$ 8,771,149	628.74%
Pensions	21,618,571	15,279,159	41.49%
TOTAL DEFERRED OUTFLOWS OF RESOURCES	\$ 85,537,445	\$ 24,050,308	255.66%
LIABILITIES			
Current Liabilities	\$ 34,880,938	\$ 29,812,234	17.00%
Long-Term Debt Outstanding	330,462,339	221,362,720	49.29%
Net Pension Liability - Proportionate Share	3,243,526	8,480,162	-61.75%
TOTAL LIABILITIES	\$ 368,586,803	\$ 259,655,116	41.95%
DEFERRED INFLOWS OF RESOURCES			
Other Postemployment Benefits	\$ 10,934,605	\$ 15,357,323	-28.80%
Pensions	15,061,955	4,310,727	249.41%
TOTAL DEFERRED INFLOWS OF RESOURCES	\$ 25,996,560	\$ 19,668,050	32.18%
NET POSITION			
Net Investment in Capital Assets	18,180,524	18,877,864	-3.69%
Restricted	13,312,094	2,881,747	361.95%
Unrestricted (Deficit)	(236,922,045)	(216,086,029)	9.64%
TOTAL NET POSITION	\$ (205,429,427)	\$ (194,326,418)	-5.71%

June 30, 2021

FINANCIAL ANALYSIS OF THE BOCES FUNDS AS A WHOLE - Continued

By far, the largest portion of the BOCES' net position reflects its investment in capital assets (e.g., land and site improvements, buildings and fixtures, vehicles, furniture and equipment and construction in progress); less any related debt used to acquire those assets that are still outstanding. The BOCES uses these capital assets to provide services to its students; consequently, these assets are not available for future spending. Although the BOCES' investment in its capital assets is reported net of related debt, it should be noted that the resources needed to repay this debt must be provided from other sources, since the capital assets themselves cannot be used to liquidate these liabilities.

In addition to assets, the *Statement of Net Position* reports a separate section for deferred outflows of resources. This separate financial statement element, *deferred outflows of resources*, represents a consumption of net position that applies to a future period and so will not be recognized as an outflow of resources (expense/expenditure) until then. Included in deferred outflows of resources in the current year is \$21,618,571 related to the BOCES' participation in the NYS TRS and ERS pension systems and \$63,918,874 related to the BOCES' OPEB Plan.

In addition to liabilities, the *Statement of Net Position* or Balance Sheet will sometimes report a separate section for deferred inflows of resources. This separate financial statement element, *deferred inflows of resources*, represents an acquisition of net position or fund balance that applies to a future period(s) and so will not be recognized as an inflow of resources (revenue) until that time. Included in deferred inflows of resources in the current year is \$15,061,955 related to the BOCES' participation in the NYS TRS and ERS pension systems, and \$10,934,605 related to the BOCES' OPEB Plan.

The BOCES' financial position is the product of several financial transactions including the net results of activities, the acquisition and payment of debt, the acquisition and disposal of capital assets, actuary post-retirement health insurance valuation, and the depreciation of capital assets.

Changes in Net Position from Operating Results

The BOCES' total revenues for the fiscal year ended June 30, 2021 and June 30, 2020, were \$73,621,623 and \$75,252,275, respectively. The total cost of all programs and services was \$80,962,427 for the year ended June 30, 2021 and \$79,353,320 for the year ended June 30, 2020. The following table presents a summary of the changes in net position from operating results for the fiscal years ended June 30, 2021 and June 30, 2020, respectively:

June 30, 2021

FINANCIAL ANALYSIS OF THE BOCES FUNDS AS A WHOLE - $\,$

Continued

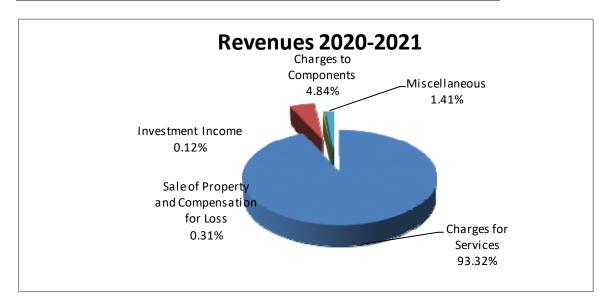
Changes in Net Position from Operating Results - Continued

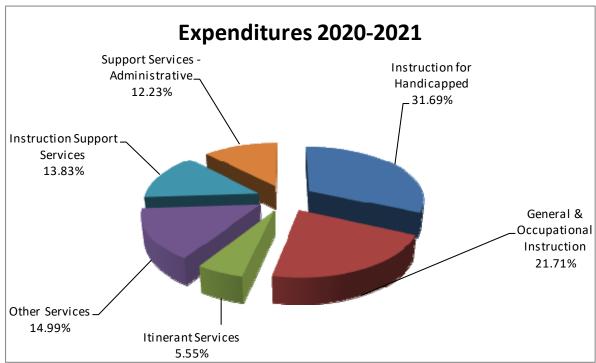
	June 30, 2		June 30, 202		% Change
Revenues:					
Program Revenues:					
Charges for Services	\$	68,700,921	\$	68,935,932	-0.34%
Operating Grants		3,563,854		4,847,679	-26.48%
General Revenues					
Sale of Property & Compensation for Loss		226,588		283,379	-20.04%
Investment Income		90,325		153,175	-41.03%
Miscellaneous		1,039,935		1,032,110	0.76%
Total Revenues	\$	73,621,623	\$	75,252,275	-2.17%
Expenses:					
Instruction for Handicapped	\$	25,652,973	\$	29,196,145	-12.14%
General & Occupational Instruction		17,574,557		16,444,340	6.87%
Itinerant Services		4,504,522		4,435,218	1.56%
Other Services		12,135,901		10,955,565	10.77%
Instruction Support Services		11,195,502		10,634,297	5.28%
Support Services - Administrative		9,898,972		7,687,755	28.76%
Total Expenses	\$	80,962,427	\$	79,353,320	2.03%
Change in Net Position	\$	(7,340,804)	\$	(4,101,045)	79.00%

June 30, 2021

FINANCIAL ANALYSIS OF THE BOCES FUNDS AS A WHOLE -

Continued





^{**} Percentage may not total to 100% due to rounding**

June 30, 2021

BUDGETARY HIGHLIGHTS

Over the course of the year, the BOCES revised the annual revenue budget for student and program growth. In order to revise budgets, School Districts request the change in writing to the BOCES. The difference between the original budget and the final amended budget was 0.02%. The \$126,912 increase can be briefly summarized as follows:

	Ori	iginal Budget	F	inal Budget		ncrease Decrease)
Administration	\$	11,454,211	\$	11,597,557	\$	143,346
Occupational Instruction		10,709,078		10,834,511		125,433
Instruction for Special Education		23,693,449		20,871,526	(2,821,923)
Itinerant Services		3,859,973		3,972,044		112,071
General Instruction		1,288,612		1,470,313		181,701
Instructional Support		8,112,710		9,693,379		1,580,669
Other Services		10,537,313		11,342,928		805,615
Total	\$	69,655,346	\$	69,782,258	\$	126,912

Instructional Support saw the largest budget increase. This can be attributed to increased requests for technology needed for student instruction. Due to the COVID-19 Pandemic, component districts have been purchasing laptops and chromebooks for their students to aid in remote learning. Many districts have purchased enough technology to provide each student with their own device.

The table below shows how the actual expenditures compare to budget amounts:

	Actual					
	Final Budget		Expenditures		•	Variance
Administration	\$	11,527,557	\$	10,982,661	\$	544,896
Occupational Instruction		10,867,461		10,092,647		774,814
Instruction for Special Education		20,871,526		20,121,383		750,143
Itinerant Services		3,972,044		3,636,833		335,211
General Instruction		1,470,311		1,322,961		147,350
Instructional Support		9,693,379		9,068,853		624,526
Other Services		11,342,930		10,853,584		489,346
Total	\$	69,745,208	\$	66,078,922	\$	3,666,286

June 30, 2021

BUDGETARY HIGHLIGHTS - Continued

There were budget variances in several categories in 2020-2021. Occupational Education saw the largest variance with a positive amount of \$774,814 under budget. A majority of this variance was in the salary and benefits categories. The BOCES has been experiencing a labor shortage due to the COVID-19 Pandemic and has not been able to fill all of its' positions. This labor shortage also affected the Special Education budget, which saw a variance of \$750,143.

ANALYSIS OF THE BOCES' FUNDS

General Fund

The General Fund had total expenditures (including net interfund transfers) of \$66,115,972 and total revenues of \$69,782,258. The General Fund does not retain surplus and any excess monies are refunded in the subsequent fiscal year to the component school districts. The amount to be refunded from the 2020-2021 budgets is \$3,666,286, which is a decrease of \$819,104 from the previous fiscal year refund. A majority of this decrease is attributable to the fluctuation in special education enrollments throughout the year.

The major portion of the General Fund expenditures goes directly to the Instruction for Special Education programs- \$20,121,383 (30.4%). Other major categories in the General Fund are General and Occupational Instruction - \$11,415,608 (17.3%), Other Services - \$10,853,584 (16.4%) and Instructional Support - \$9,068,853 (13.7%).

Charges to component districts comprise the largest portion of revenues in the General Fund. From 2020 to 2021, there was a decrease of \$184,219, or .3%. in this category. This decrease can be attributed to reduced requests for special education services. Two of the component districts took back special education classrooms and serviced their students themselves.

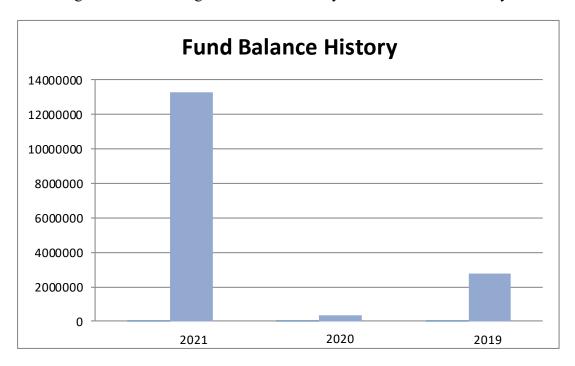
The overall fund balance of the BOCES increased in 2021 by \$12,931,288. The majority of this increase can be attributed to the Capital Fund where financing has been finalized on the \$43.5 million renovation project.

June 30, 2021

ANALYSIS OF THE BOCES' FUNDS - Continued

General Fund - Continued

Following is a chart showing the fund balance at year-end for the last three years:



Special Aid Fund

There was a decrease in revenues from both state and federal sources from fiscal year 2020 to fiscal year 2021. It should be noted that some of the grants are based on contact hours with students. The number of contact hours decreased during the COVID-19 Pandemic.

June 30, 2021

ANALYSIS OF THE BOCES' FUNDS - Continued

Special Aid Fund - Continued

The table below shows the revenues and expenditures recorded in the Special Aid Fund for the fiscal years ended June 30, 2021 and 2020.

	2021		2020
Revenues:			
Charges for Services	\$	402,497	\$ 436,325
Sale of Property & Compensation for Loss		2,850	3,248
Miscellaneous		1,486,791	2,544,098
State Sources		1,549,519	1,049,440
Federal Sources		790,921	739,624
Total Revenues	\$	4,232,578	\$ 4,772,735
Expenses:			
Occupational Instruction	\$	890,284	\$ 1,046,402
Instruction for Special Education		1,233,085	2,570,153
General Instruction		647,251	716,627
Instructional Support		811,534	764,079
Other Services		82,568	67,429
Total Expenses	\$	3,664,722	\$ 5,164,690

CAPITAL ASSETS AND DEBT ADMINISTRATION

Capital Assets

As of June 30, 2021, the BOCES had invested \$59,842,598 in capital assets, net of accumulated depreciation, including school buildings, site improvements, fixtures, vehicles, and office, computer and shop equipment.

June 30, 2021

CAPITAL ASSETS AND DEBT ADMINISTRATION - Continued

Capital Assets - Continued

The following schedule presents changes in capital asset balances, net of depreciation, for the fiscal year ended June 30, 2021.

	Balance 6/30/2020		Additions		Retirements/ Reclassifications		Balance 6/30/2021	
Land	\$	576,295	\$	-	\$	-	\$	576,295
Construction-in-Progress		3,501,534		32,469,946		-		35,971,480
Site Improvements		2,382,952		-		-		2,382,952
Buildings		30,836,815		-		-		30,836,815
Furniture and Equipment		9,483,511		45,148		-		9,528,659
Capital Leases		3,084,366		541,561		(1,291,702)		2,334,225
Less: Accumulated Depreciation		(21,133,134)		(1,946,396)		1,291,702		(21,787,828)
Total	\$	28,732,339	\$	31,110,259	\$	_	\$	59,842,598

Long-Term Debt

At year-end, the BOCES had \$336,181,684 in NYS Dormitory Authority Bonds, Installment Purchase Debt, and other long-term debt outstanding, of which \$2,475,819 is due within one year.

The following table presents a summary of changes in the BOCES' outstanding long-term debt for the fiscal year ended June 30, 2021:

Balance 6/30/2020	Issues/ Increases		Reductions			Balance 6/30/2021
\$ 8,775,000	\$	42,050,000	\$	(5,350,000)	\$	45,475,000
884,898		336,964		(354,510)		867,352
1,630,520		-		(33,955)		1,596,565
194,577		6,327,702		(336,403)		6,185,876
211 210 261		67.702.104				250 012 265
211,310,261		67,503,104		-		278,813,365
8,480,162		-		(5,236,636)		3,243,526
\$ 231,275,418	\$	116,217,770	\$	(11,311,504)	\$	336,181,684
\$	6/30/2020 \$ 8,775,000 884,898 1,630,520 194,577 211,310,261 8,480,162	6/30/2020 \$ 8,775,000 \$ 884,898 1,630,520 194,577 211,310,261 8,480,162	6/30/2020 Increases \$ 8,775,000 \$ 42,050,000	6/30/2020 Increases \$ 8,775,000 \$ 42,050,000 \$ 884,898 336,964 1,630,520 - 194,577 6,327,702 211,310,261 67,503,104 8,480,162 -	6/30/2020 Increases Reductions \$ 8,775,000 \$ 42,050,000 \$ (5,350,000) 884,898 336,964 (354,510) 1,630,520 - (33,955) 194,577 6,327,702 (336,403) 211,310,261 67,503,104 - 8,480,162 - (5,236,636)	6/30/2020 Increases Reductions \$ 8,775,000 \$ 42,050,000 \$ (5,350,000) \$ 884,898 \$ 884,898 \$ 336,964 (354,510) \$ 1,630,520 - (33,955) \$ 194,577 6,327,702 (336,403) \$ 211,310,261 67,503,104 - \$ 8,480,162 - (5,236,636)

June 30, 2021

CAPITAL ASSETS AND DEBT ADMINISTRATION - Continued

Long-Term Debt - Continued

The BOCES carries a Moody's rating of "Aa3" currently, as a new general obligation debt exists.

State statutes currently limit the amount of general obligation debt a BOCES may issue to a maximum of the unencumbered constitutional debt limits remaining among the component districts. The current debt limitation for the BOCES is substantially more than the BOCES outstanding general obligation debt.

ECONOMIC FACTORS AND NEXT YEAR'S BUDGET

The uncertainty of federal and state funding can have a profound impact on the financial health of the component districts. The component districts are scheduled to receive federal funding under the Coronavirus Response and Relief Supplemental Appropriations Act, 2021 (CRRSA Act) and the American Rescue Plan Act of 2021 (ARP). These funds can be spent over the next several years. Although the BOCES may see an increase in some requests with these funds, there is a risk that districts may take back some of the BOCES services with this new funding.

Student enrollment in the component districts has been decreasing at a rate of 1% to $1\frac{1}{2}\%$ per year. This continuous decline in enrollment could negatively impact the enrollment in the BOCES programs over time.

The CTE renovation project that was approved by the voters on October 9, 2018 is substantially complete. Financing for this project was done through the Dormitory Authority of the State of New York and was split into two borrowings.

The BOCES is currently in the process of completing an Energy Performance Contract of \$1.4 million. The scope of this project involves upgrades to LED lighting and the Building Management System at all three technical centers. Financing for this project is anticipated to be complete in the Fall of 2021.

The BOCES is a member of a health care consortium with other component school districts. The financial outlook of the consortium is positive and funds were added to the overall fund balance in 2020-2021. This increase in fund balance will help keep the increase in premiums stable for the next few years.

June 30, 2021

ECONOMIC FACTORS AND NEXT YEAR'S BUDGET-

Continued

The COVID-19 Pandemic has had an impact on the operations of the BOCES. Supply budgets for Personal Protective Equipment and cleaning supplies have been increased during the pandemic. Currently, testing of staff and students is being paid for through a grant secured by St. Lawrence County Public Health. Once the grant funds are disbursed, any additional testing supplies will most likely need to be purchased with local funds. Instructionally, technology equipment and furniture have had longer than normal lead times due to supplier shortages.

The labor contract with the Teachers' Association expired June 20, 2021. It is anticipated that negotiations will begin in the fall of 2021 for a new contract agreement.

Labor contracts with the Non-Instructional Support Staff Association and Federation of Instructional Support Personnel are set to expire June 30, 2022 and June 30, 2023, respectively.

CONTACTING THE BOCES' FINANCIAL MANAGEMENT

This financial report is designed to provide our citizens, taxpayers, investors and creditors with a general overview of the BOCES' finances and to demonstrate the BOCES' accountability for the resources it receives. If you have questions about this report or need additional information, contact:

Director of Financial Affairs
St. Lawrence-Lewis Board of Cooperative Educational Services
PO Box 231
40 West Main Street
Canton, New York 13617

(205,429,427)

TOTAL NET POSITION

CTATEMENT OF NET DOCUTION COMEDNMENTAL ACTIVITIES		
STATEMENT OF NET POSITION - GOVERNMENTAL ACTIVITIES June 30, 2021		
June 30, 2021		
ASSETS		
Cash and Cash Equivalents	Φ.	0.155.000
Unrestricted	\$	8,177,229
Restricted		4,736,108
Investments		16 126 252
Restricted		16,136,352
Receivables		11.760.506
State and Federal Aid		11,769,586
E-rate Receivable Due from Other Governments		185,538 112,474
Other Receivables		2,642,335
Prepaid Expenditures		2,042,333 14,271
Capital Assets, Net		59,842,598
TOTAL ASSETS	\$	103,616,491
	<u>J</u>	103,010,491
Other Posternal syment Penefits DEFERRED OUTFLOWS OF RESOURCES	\$	62 019 974
Other Postemployment Benefits Pensions	Ф	63,918,874
TOTAL DEFERRED OUTFLOWS OF RESOURCES	\$	21,618,571 85,537,445
	<u> </u>	65,557,445
LIABILITIES Payables		
Payables Accounts Payable	\$	4,684,056
Accrued Liabilities	Ф	1,461,585
Retainage Payable		1,550,989
Due to Other Governments		97,689
Due to Teachers' Retirement System		1,932,250
Due to Employees' Retirement System		374,078
Due to School Districts		14,350,242
Bond Interest and Principal Payable		2,454,230
Notes Payable		_,,
Revenue Anticipation		5,500,000
Long-Term Liabilities		- , ,
Due and Payable Within One Year		
Bonds Payable, Net of Unamortized Premiums		2,187,958
Installment Purchase Debt Payable		287,861
Due and Payable After One Year		
Bonds Payable, Net of Unamortized Premiums		49,472,918
Installment Purchase Debt Payable		579,491
Compensated Absences Payable		1,596,565
Other Postemployment Benefits Payable		278,813,365
Net Pension Liability - Proportionate Share		3,243,526
TOTAL LIABILITIES		368,586,803
DEFERRED INFLOWS OF RESOURCES		
Other Postemployment Benefits	\$	10,934,605
Pensions		15,061,955
TOTAL DEFERRED INFLOWS OF RESOURCES	\$	25,996,560
NET POSITION		
Net Investment in Capital Assets	\$	18,180,524
Restricted for	•	
Capital Projects		10,866,154
Other Legal Restrictions		2,445,940
Unrestricted (Deficit)		(236,922,045)
TOTAL NET POSITION	\$	(205 429 427)

STATEMENT OF ACTIVITIES AND CHANGES IN NET POSITION - GOVERNMENTAL ACTIVITIES

Year Ended June 30, 2021

		Program Revenues					et (Expenses) evenues and
	Expenses	Charges for Services		Operating Grants		Changes in Net Position	
FUNCTIONS/PROGRAMS							
Administration	\$ 9,898,972	\$	11,259,211	\$	-	\$	1,360,239
Occupational Instruction	14,966,033		10,501,429		896,944		(3,567,660)
Instruction for Special Education	25,652,973		20,856,076		1,113,334		(3,683,563)
Itinerant Services	4,504,522		3,958,593		-		(545,929)
General Instruction	2,608,524		1,254,876		909,190		(444,458)
Instructional Support	11,195,502		9,658,772		561,818		(974,912)
Other Services	 12,135,901	-	11,211,964		82,568		(841,369)
Total Functions and Programs	\$ 80,962,427	\$	68,700,921	\$	3,563,854		(8,697,652)
GENERAL REVENUES Use of Money and Property Gain on Disposition of Property Miscellaneous							90,325 226,588 1,039,935
Total General Revenues							1,356,848
Other Changes in Net Position							(3,762,205)
Change in Net Position							(11,103,009)
Net Position - Beginning of Year							(194,326,418)
Net Position - End of Year						\$	(205,429,427)

BALANCE SHEET – GOVERNMENTAL FUNDS

June 30, 2021

	General		Special Capital Aid Projects		Total Governmental Funds		
ASSETS							
Cash and Cash Equivalents							
Unrestricted	\$	7,986,889	\$ 190,340	\$	-	\$	8,177,229
Restricted		2,237,376	-		2,498,732		4,736,108
Investments							
Restricted		2,083,722	-		14,052,630		16,136,352
Receivables							
State and Federal Aid		10,683,956	1,085,630		-		11,769,586
E-Rate		185,538	-		-		185,538
Due from Other Governments		-	112,474		-		112,474
Due from Other Funds		3,670,335	-		-		3,670,335
Other		2,539,660	102,675		-		2,642,335
Prepaid Expenditures		14,271	 		-		14,271
TOTAL ASSETS	\$	29,401,747	\$ 1,491,119	\$	16,551,362	\$	47,444,228
LIABILITIES							
Payables							
Accounts Payable	\$	1,465,157	\$ 53,128	\$	3,165,771	\$	4,684,056
Accrued Liabilities		1,438,786	22,799		-		1,461,585
Due to Other Governments		5,865	91,824		-		97,689
Due to Other Funds		-	1,359,462		2,310,873		3,670,335
Due to Teachers' Retirement System		1,932,250	-		-		1,932,250
Due to Employees' Retirement System		374,078	-		-		374,078
Due to School Districts		14,350,242	-		-		14,350,242
Bond Interest and Principal Payable Note Payable		2,083,722	-		-		2,083,722
Revenue Anticipation		5,500,000	 				5,500,000
Total Liabilities		27,150,100	1,527,213		5,476,644		34,153,957
FUND BALANCES (DEFICIT)							
Nonspendable		14,271	_		-		14,271
Restricted		2,237,376	_		11,074,718		13,312,094
Unassigned (Deficit)		-	(36,094)		-		(36,094)
Total Fund Balances (Deficit)		2,251,647	(36,094)		11,074,718		13,290,271
TOTAL LIABILITIES AND FUND BALANCES							
(DEFICIT)	\$	29,401,747	\$ 1,491,119	\$	16,551,362	\$	47,444,228

RECONCILIATION OF GOVERNMENTAL FUNDS BALANCE SHEET TO STATEMENT OF NET POSITION

June 30, 2021

Total Fund Balance - Governmental Funds

\$ 13,290,271

Amounts reported for governmental activities in the Statement of Net Position are different because:

Proportionate share of long-term asset and liability associated with participation in state retirement systems are not current financial resources or obligations and are not reported in the fund statements.

Net Pension Liability - Proportionate Share - TRS (3,212,135)

Net Pension Liability - Proportionate Share - ERS (31,391)

Deferred inflows of resources are not available to pay for current-period expenditures and, therefore, are not reported in the fund statements consist of:

Other Postemployment Benefits \$ 10,934,605 Pensions \$ 15,061,955 (25,996,560)

Deferred outflows of resources are not available to pay for current-period expenditures and, therefore, are not reported in the fund statements consist of:

 Other Postemployment Benefits
 \$ 63,918,874

 Pensions
 21,618,571
 85,537,445

Capital assets used in governmental activities are not financial resources and, therefore, are not reported as assets in governmental funds:

The Cost of Capital Assets is \$81,630,426 Accumulated Depreciation is \$21,787,828\$ 59,842,598

RECONCILIATION OF GOVERNMENTAL FUNDS BALANCE SHEET TO STATEMENT OF NET POSITION - CONTINUED

June 30, 2021

Expenses related to retainage payable are not recognized until earned by the contractor and are not due until completion of the project, therefore, not reported in the fund statements during the current period. However, retainage expenses are recognized as a payable on the BOCES-wide statements.

(1,550,989)

Unamortized premiums on bond issuances are not recognized in the governmental funds.

(6,185,876)

Long-term liabilities, including bonds payable and compensated absences, are not due in the current period and, therefore, are not reported as liabilities in the fund statements. Long-term liabilities, at year end, consist of:

Bonds Payable	\$ 45,475,000
Accrued Interest on Bonds Payable	370,508
Installment Purchase Debt Payable	867,352
Compensated Absences Payable	1,596,565
Other Postemployment Benefits Payable	278,813,365

\$ (205,429,427)

(327,122,790)

Total Net Position - Governmental Activities

STATEMENT OF REVENUES, EXPENDITURES, AND CHANGES IN FUND BALANCES – GOVERNMENTAL FUNDS

Year Ended June 30, 2021

	General	Special Aid	Capital Projects	Total Governmental Funds
REVENUES	Ф. 2.240	Ф 40 2 40 7	r)	Φ 407.046
Charges for Services	\$ 3,349	\$ 402,497	\$ -	\$ 405,846
Charges to Components	67,395,480	-	-	67,395,480
Charges to Other BOCES	1,302,092	-	-	1,302,092
Use of Money and Property	39,104	-	51,221	90,325
Sale of Property and Compensation for Loss	217,325	2,850	-	220,175
Miscellaneous	824,908	1,486,791	-	2,311,699
State Sources	-	1,549,519	-	1,549,519
Federal Sources		790,921		790,921
Total Revenues	69,782,258	4,232,578	51,221	74,066,057
EXPENDITURES				
Administration	10,982,661	-	-	10,982,661
Occupational Instruction	10,092,647	890,284	-	10,982,931
Instruction for Special Education	20,121,383	1,233,085	-	21,354,468
Itinerant Services	3,636,833	-	-	3,636,833
General Instruction	1,322,961	647,251	-	1,970,212
Instructional Support	9,068,853	811,534	-	9,880,387
Other Services	10,853,584	82,568	-	10,936,152
Capital Outlay			30,918,957	30,918,957
Total Expenditures	66,078,922	3,664,722	30,918,957	100,662,601
Excess (Deficiency) of Revenues				
Over Expenditures	3,703,336	567,856	(30,867,736)	(26,596,544)
OTHER FINANCING SOURCES AND (USES)				
Premium on Debt Issuance	_	-	6,327,702	6,327,702
Proceeds from Debt	_	-	42,050,000	42,050,000
Bond Issuance Costs	-	-	(1,242,645)	(1,242,645)
Payment to Escrow Agent	-	-	(3,845,020)	(3,845,020)
Operating Transfers In	62,950	-	100,000	162,950
Operating Transfers (Out)	(100,000)	-	(62,950)	(162,950)
Total Other Financing Sources and (Uses)	(37,050)		43,327,087	43,290,037
Excess (Deficiency) of Revenues and Other Financing Sources Over Expenditures and Other (Uses)	3,666,286	567,856	12,459,351	16,693,493
•	3,000,200	307,830	12,737,331	10,075,475
OTHER CHANGES IN FUND BALANCES				
Refund of Surplus Unpaid	(3,666,286)	-	-	(3,666,286)
Employee Benefit Accrued Liability	(97,151)	-	-	(97,151)
Reserve for Unemployment Insurance	1,232			1,232
Total Other Changes in Fund Balances	(3,762,205)			(3,762,205)
Net Change in Fund Balances	(95,919)	567,856	12,459,351	12,931,288
Fund Balances (Deficit) - Beginning of Year	2,347,566	(603,950)	(1,384,633)	358,983
Fund Balances (Deficit) - End of Year	\$ 2,251,647	\$ (36,094)	\$ 11,074,718	\$ 13,290,271

RECONCILIATION OF GOVERNMENTAL FUNDS STATEMENT OF REVENUES. EXPENDITURES, AND CHANGES IN FUND BALANCES TO STATEMENT OF **ACTIVITIES**

Year Ended June 30, 2021

Net Change in Fund Balances - Total Governmental Funds

12,931,288

Amounts reported for governmental activities in the Statement of Activities are different

Governmental funds report capital outlays as expenditures. However, in the Statement of Net Position, assets with an initial, individual cost of more than \$5,000 are capitalized and in the Statement of Activities, the cost of those assets is allocated over their estimated useful lives as depreciation expense. This is the amount by which capital outlays exceeded depreciation in the current period.

Capital Outlays	\$ 31,505,666	
Depreciation Expense	(1,946,396)	29,559,270

Repayment of bond principal and incurrence of new debt is recorded as an expenditure/receipt in the governmental funds, but not in the Statement of Activities.

(32,837,434)

Premium on debt issuance relating to debt refunding and incurrence of new debt is a revenue in the governmental funds, however, the amount is recorded as a component of long-term liabilities in the Statement of Net Position and the initial amount does not affect the Statement of Activities.

(6,327,702)

Payment to escrow agent relating to debt refunding and incurrence of new debt is an expenditure in the governmental funds, however, the amount reduced the deferred charge on refunding, and the initial amount does not affect the Statement of Activities.

(3,845,020)

Interest on long-term debt in the Statement of Activities differs from the amount reported in the governmental funds because interest is recorded as an expenditure in the funds when it is paid, and thus requires the use of current financial resources. In the Statement of Activities, however, interest expense is recognized as the interest accrues, regardless of when it is paid. The following items resulted in increased interest expense being reported on the Statement of Activities:

Decrease in Prepaid Interest	\$ (45,042)	
Increase in Accrued Interest	(370,508)	
Amortization of Bond Premium	336,403	(79,147)

RECONCILIATION OF GOVERNMENTAL FUNDS STATEMENT OF REVENUES, EXPENDITURES, AND CHANGES IN FUND BALANCES TO STATEMENT OF ACTIVITIES - CONTINUED

June 30, 2021

Governmental fund report revenues only when they are considered "available", whereas the Statement of Activities reports revenues when earned. Long-term revenue differences relating to the 20% withholding of State Aid and reductions in subsequent payments was reported as revenue in the Statement of Activities and deferred inflow in the governmental funds in the prior year, and therefore is reported as revenue in the governmental funds and excluded from the Statement of Activities in the current year.

(435,630)

On the Statement of Activities, certain operating expenses--compensated absences (vacations and certain sick pay), special termination benefits (early retirement) -- are measured by the amount earned during the year. In the governmental funds, however, expenditures for these items are measured by the amount of financial resources used (essentially, the amounts actually paid).

33,955

On the Statement of Activities, the actual and projected long-term expenditures for postemployment benefits and related deferred outflows/inflows are reported, whereas, on the governmental funds only the actual expenditures are recorded for postemployment benefits.

(7,932,661)

(Increases) decreases in proportionate share of net pension asset (liability) and related deferred outflows/inflows reported in the Statement of Activities do not provide for or require the use of current financial resources and therefore are not reported as revenues or expenditures in the governmental funds.

Teachers' Retirement System \$ (2,698,008) Employees' Retirement System 528,080

528,080 (2,169,928)

Change in Net Position of Governmental Activities

\$ (11,103,009)

STATEMENT OF FIDUCIARY NET POSITION

June 30, 2021

	Custodial
ASSETS	
Cash and Cash Equivalents	
Restricted	\$ 34,041,290
Total Assets	\$ 34,041,290
Net Position	
Restricted	
Medical Plan	\$ 29,203,546
Workers Compensation Plan	4,837,744
Total Net Position	\$ 34,041,290

STATEMENT OF CHANGES IN FIDUCIARY NET POSITION

Year Ended June 30, 2021

	Custodial	
ADDITIONS		
Premiums from Districts	\$	72,374,287
Other Related Additions		5,684,554
Total Additions		78,058,841
DEDUCTIONS Claims Paid		63,536,178
Other Related Deductions		6,244,427
Total Deductions		69,780,605
Change in Net Position		8,278,236
Net Position - Beginning of Year, as Restated		25,763,054
Net Position - End of Year	\$	34,041,290

NOTES TO AUDITED BASIC FINANCIAL STATEMENTS

June 30, 2021

NOTE 1 – SIGNIFICANT ACCOUNTING POLICIES

The financial statements of St. Lawrence-Lewis Counties BOCES (the BOCES) have been prepared in conformity with generally accepted accounting principles (GAAP) as applied to government units. Those principles are prescribed by the Governmental Accounting Standards Board (GASB), which is the accepted standard-setting body for establishing governmental accounting and financial reporting principles. Significant accounting principles and policies used by the BOCES are described below:

Reporting Entity

Boards of Cooperative Educational Services (BOCES) were established by New York State legislation in 1948 to enable smaller school districts to offer more breadth in their educational programs by sharing teachers. In 1955, Legislation was passed allowing BOCES to provide vocational and special education. A BOCES is a voluntary, cooperative association of school districts in a geographic area that share planning, services, and programs that provide educational and support activities more economically, efficiently and equitably than could be provided locally. BOCES provides instructional and support programs and services to the following 18 school districts in New York's St. Lawrence and Lewis Counties:

Brasher Falls CSD Canton CSD

Clifton-Fine CSD Colton-Pierrepont CSD
Edwards-Knox CSD Gouverneur CSD
Hammond CSD Harrisville CSD
Hermon-DeKalb CSD Heuvelton CSD

Lisbon CSD Madrid-Waddington CSD

Massena CSD Morristown CSD
Norwood-Norfolk CSD Ogdensburg City SD

Parishville-Hopkinton CSD Potsdam CSD

BOCES programs and services include special education, vocational education, academic and alternative programs, summer schools, staff development, computer services (management and instructional), educational communication, cooperative purchasing and cooperative business office.

The reporting entity of the BOCES is based upon criteria set forth by GASB Statement 14, *The Financial Reporting Entity*, as amended by GASB Statement 39, *Component Units*. The financial reporting entity consists of the primary government, organizations for which the primary government is financially accountable and other organizations for which the nature and significance of their relationship with the primary government are such that exclusion would cause the reporting entity's financial statements to be misleading or incomplete.

NOTES TO AUDITED BASIC FINANCIAL STATEMENTS

June 30, 2021

NOTE 1 – SIGNIFICANT ACCOUNTING POLICIES - Continued

The accompanying financial statements present the activities of the BOCES. The BOCES is not a component unit of another reporting entity. The decision to include a potential component unit in the BOCES' reporting entity is based on several criteria, including legal standing, fiscal dependency, and financial accountability. Based on the application of these criteria, no component units are included in the BOCES' reporting entity.

Basis of Presentation

BOCES-Wide Statements

The Statement of Net Position and the Statement of Activities present financial information about the BOCES' governmental activities. These statements include the financial activities of the overall government in its entirety, except those that are fiduciary. Eliminations have been made to minimize the double counting of internal transactions. Governmental activities generally are financed through State and Federal aid, intergovernmental revenues, and other exchange and non-exchange transactions. Operating grants include operating-specific and discretionary (either operating or capital) grants, while the capital grants column reflects capital-specific grants.

The Statement of Net Position presents the financial position of the BOCES at fiscal year-end. The Statement of Activities presents a comparison between direct expenses and revenues for each function of the BOCES' governmental activities. Direct expenses are those that are specifically associated with and are clearly identifiable to a particular function. Indirect expenses, principally employee benefits, are allocated to functional areas in proportion to the payroll expended for those areas. Program revenues include charges paid by the recipients of goods or services offered by the programs, and grants and contributions that are restricted to meeting the operational or capital requirements of a particular program. Revenues that are not classified as program revenues are presented as general revenues.

Fund Statements

The fund statements provide information about the BOCES' funds, including each type of fiduciary funds. Separate statements for each fund category (governmental and fiduciary) are presented. The emphasis of fund financial statements is on major governmental funds, each displayed in a separate column.

The BOCES reports the following major governmental funds:

<u>General Fund:</u> This is the BOCES' primary operating fund. It accounts for all financial transactions that are not required to be accounted for in another fund.

June 30, 2021

NOTE 1 – SIGNIFICANT ACCOUNTING POLICIES - Continued

Basis of Presentation - Continued

<u>Special Revenue Funds</u>: These funds account for the proceeds of specific revenue sources, such as Federal and State grants, that are legally restricted to expenditures for specified purposes or other activities whose funds are restricted as to use. These legal restrictions may be imposed either by governments that provide the funds, or by outside parties.

<u>Special Aid Fund:</u> Used to account for proceeds received from Federal and State grants that are restricted for specific educational programs.

<u>Capital Projects Fund</u>: These funds are used to account for the financial resources used for acquisition, construction, or major repair of capital facilities. For these funds, each capital project is assessed to determine whether it is a major or non-major fund. Those capital projects that are determined to be major are reported in separate columns in the financial statements. Those that are determined to be non-major are reported in the supplemental schedules either separately or in the aggregate.

The BOCES reports the following fiduciary funds:

<u>Fiduciary Funds</u>: Fiduciary activities are those in which the BOCES acts as trustee or agent for resources that belong to others. These activities are not included in the BOCES-wide financial statements because their resources do not belong to the BOCES and are not available to be used.

The BOCES only uses one class of fiduciary funds:

<u>Custodial Funds</u>: These funds are limited to assets that are being held for individuals, private organizations, or other governments that are held in a trust. Assets are held by the BOCES as agent for St. Lawrence-Lewis Counties School District Employees Medical Plan and Workers Compensation Plan. BOCES collects the deposits and makes disbursements as directed by the Plans management.

Measurement Focus and Basis of Accounting

Accounting and financial reporting treatment is determined by the applicable measurement focus and basis of accounting. Measurement focus indicates the type of resources being measured such as current financial resources or economic resources. The basis of accounting indicates the timing of transactions or events for recognition in the financial statements.

June 30, 2021

NOTE 1 – SIGNIFICANT ACCOUNTING POLICIES - Continued

Measurement Focus and Basis of Accounting - Continued

The BOCES-wide and fiduciary fund financial statements are reported using the economic resources measurement focus and the accrual basis of accounting. Revenues are recorded when earned and expenses are recorded at the time liabilities are incurred, regardless of when the related cash transaction takes place. Non-exchange transactions, in which the BOCES gives or receives value without directly receiving or giving equal value in exchange, include grants and donations. Revenue from grants and donations is recognized in the fiscal year in which all eligibility requirements have been satisfied.

The fund statements are reported using the current financial resources measurement focus and the modified accrual basis of accounting. Under this method, revenues are recognized when measurable and available. The BOCES considers all revenues reported in the governmental funds to be available if the revenues are collectible within sixty days after the end of the fiscal year at it matches the liquidation of related obligations.

Expenditures are recorded when the related fund liability is incurred, except for principal and interest on general long-term debt, claims and judgments and compensated absences, which are recognized as expenditures to the extent they have matured. General capital asset acquisitions are reported as expenditures in governmental funds. Proceeds of general long-term debt and acquisitions under capital leases are reported as other financing sources.

Restricted Resources

When an expense is incurred for purposes for which both restricted and unrestricted net position are available, the BOCES' policy concerning which to apply first varies with the intended use, and with associated legal requirements, many of which are described elsewhere in these Notes.

Interfund Transactions

The operations of the BOCES include transactions between funds. These transactions may be temporary in nature, such as with interfund borrowings. The BOCES typically loans resources between funds for the purpose of providing cash flow. These interfund receivables and payables are expected to be repaid within one year. Permanent transfers of funds include the transfer of expenditures and revenues to provide financing or other services.

June 30, 2021

NOTE 1 – SIGNIFICANT ACCOUNTING POLICIES - Continued

Interfund Transactions – Continued

In the BOCES-wide statements, the amounts reported on the *Statement of Net Position* for interfund receivables and payables represent amounts due between different fund types (governmental activities and fiduciary funds). Eliminations have been made for all interfund receivables and payables between the funds, with the exception of those due from or to the fiduciary funds.

The governmental funds report all interfund transactions as originally recorded. Interfund receivables and payables may be netted on the accompanying governmental funds balance sheet when it is the BOCES' practice to settle these amounts at a net balance based upon the right of legal offset.

Refer to Note 11 for a detailed disclosure by individual fund for interfund receivables, payables, expenditures, and revenues activity.

Estimates

The preparation of financial statements in conformity with accounting principles generally accepted in the United States of America requires management to make estimates and assumptions that affect the reported amount of assets, deferred outflows of resources, liabilities, and deferred inflows of resources, and disclosure of contingent assets and liabilities at the date of the financial statements and the reported revenues and expenses during the reporting period. Actual results could differ from those estimates. Estimates and assumptions are made in a variety of areas, including computation of encumbrances, compensated absences, potential contingent liabilities and useful lives of long-lived assets.

Impact of COVID-19 Pandemic on Financial Statements

The COVID – 19 pandemic remains a rapidly evolving situation. The extent of the impact of COVID – 19 on the BOCES and financial results will depend on the future developments, which are highly uncertain and cannot be predicted, including but not limited to the duration, spread, severity, and impact of the outbreak, all of which at present, cannot be determined. Accordingly, the extent to which COVID – 19 may impact the BOCES' net position is uncertain and the accompanying financial statements include no adjustments relating to the effects of this pandemic.

June 30, 2021

NOTE 1 – SIGNIFICANT ACCOUNTING POLICIES - Continued

Cash and Cash Equivalents

The BOCES' cash and cash equivalents consist of cash on hand, demand deposits, and short-term investments with original maturities of three months or less from date of acquisition.

New York State law governs the BOCES' investment policies. Resources must be deposited in FDIC-insured commercial banks or trust companies located within the State. Permissible investments include obligations of the United States Treasury, United States Agencies, repurchase agreements and obligations of New York State or its localities.

Collateral is required for demand and time deposits and certificates of deposit not covered by FDIC insurance. Obligations that may be pledged as collateral are obligations of the United States and its agencies and obligations of the State and its municipalities and Districts.

Investments

Investments are stated at amortized cost.

Receivables

Receivables are shown gross, with uncollectible amounts recognized under the direct write-off method. No allowance for uncollectible accounts has been provided since it is believed that such allowance would not be material.

Prepaid Items

Prepaid items represent payments made by the BOCES for which benefits extend beyond yearend. These payments to vendors reflect costs applicable to future accounting periods and are recorded as prepaid items in both the BOCES-wide and fund financial statements. These items are reported as assets on the Statement of Net Position or Balance Sheet using the consumption method. A current asset for the prepaid amounts is recorded at the time of purchase and an expense/expenditure is reported in the year the goods or services are consumed.

The BOCES' reported prepaid items totaling \$14,271 in the General Fund which represents the BOCES contribution to the School and Municipal Energy Cooperative of WNY ("SMEC"). Contributions made by member districts are recorded by SMEC as a current liability, and members are allocated a share of the organization's net assets based on each participant's share of premiums paid for that year.

June 30, 2021

NOTE 1 – SIGNIFICANT ACCOUNTING POLICIES - Continued

Other Assets/Restricted Assets

In the BOCES-wide financial statements, bond discounts and premiums, and any prepaid bond insurance costs are deferred and amortized over the life of the debt issue. Bond issuance costs are recognized as an expense in the period incurred.

Capital Assets

Capital assets are reported at actual cost or estimated historical cost. Donated assets are reported at estimated fair market value at the time received. The cost of normal maintenance and repairs that do not add to the value of the asset or materially extend assets lives are not capitalized.

Capitalization thresholds (the dollar value above which asset acquisitions are added to the capital asset accounts), depreciation methods and estimated useful lives of capital assets reported in the BOCES-wide statements are as follows:

Capitalization Threshold		Depreciation Model	Estimated Useful Life
Site Improvements	\$5,000	Straight-line	10-20
Buildings	5,000	Straight-line	15-50
Furniture & Equipment	5,000	Straight-line	3-15
Capital Leases	5,000	Straight-line	2-5

The BOCES does not possess any infrastructure.

Deferred Outflows and Inflows of Resources

In addition to assets, the Statement of Net Position will sometimes report a separate section for deferred outflows of resources. This separate financial statement element, deferred outflows of resources, represents a consumption of net position that applies to a future period and so will not be recognized as an outflow of resources (expense/expenditure) until then. The BOCES has two items that qualify for reporting in this category. The first item is related to pensions and Other Postemployment Benefit (OPEB) reported in the BOCES-wide Statement of Net Position. The deferred outflows of resources related to pensions represents the effect of the net change in the BOCES' proportion of the collective net pension asset or liability and difference during the measurement period between the BOCES' contributions and its proportion share of total contributions to the pension systems not included in pension expense. The deferred outflows of resources related to OPEB represents the effect of the differences between expected and actual experience, and changes of assumptions or other inputs. The second item is the BOCES' contributions to the New York State Teachers' and Employees' pension systems and to OPEB plan subsequent to the measurement date.

June 30, 2021

NOTE 1 – SIGNIFICANT ACCOUNTING POLICIES - Continued

Deferred Outflows and Inflows of Resources - Continued

In addition to liabilities, the Statement of Net Position or Balance Sheet will sometimes report a separate section for deferred inflows of resources. This separate financial statement element, deferred inflows of resources, represents an acquisition of net position or fund balance that applies to a future period(s) and so will not be recognized as an inflow of resources (revenue) until that time. The BOCES has two items that qualify for reporting in this category. The First item is related to pensions reported in the BOCES-wide Statement of Net Position. This represents the effect of the net change in the BOCES' proportion of the collective net pension liability (TRS and ERS system) and difference during the measurement periods between the BOCES' contributions and its proportion share of total contributions to the pension systems not included in pension expense. The second item is related to OPEB reported in the BOCES-wide Statement of Net Position. This represents the effect of the net changes of assumptions or other inputs.

Unearned Revenue

The BOCES reports unearned revenue on its Statement of Net Position and its Balance Sheet. On the Statement of Net Position, unearned revenue arises when resources are received by the BOCES before it has legal claim to them, as when grant monies are received prior to incurrence of qualifying expenditures. In subsequent periods, when the BOCES has legal claim to resources, the liability for unearned revenue is removed and the revenue is recognized.

Vested Employee Benefits

Compensated Absences

Compensated absences consist of unpaid accumulated annual sick leave and vacation time.

Sick leave eligibility and accumulation is specified in negotiated labor contracts and in individual employment contracts. Upon retirement, resignation or death, employees may contractually receive a payment based on unused accumulated sick leave.

BOCES employees are granted vacation in varying amounts, based primarily on length of service and service position. Some earned benefits may be forfeited if not taken within varying time periods.

June 30, 2021

NOTE 1 – SIGNIFICANT ACCOUNTING POLICIES - Continued

Vested Employee Benefits - Continued

Consistent with GASB Statement 16, *Accounting for Compensated Absences*, the liability has been calculated using the vesting/termination method and an accrual for that liability is included in the BOCES-wide financial statements. The compensated absences liability is calculated based on the pay rates in effect at year-end.

In the fund statements only the amount of matured liabilities is accrued within the General Fund based upon expendable and available financial resources. These amounts are expensed on a pay-as-you-go basis.

Other Benefits

BOCES employees participate in the New York State Employees' Retirement System and the New York State Teachers' Retirement System.

BOCES employees may choose to participate in the BOCES' elective deferred compensation plans established under Internal Revenue Code Sections 403(b) and 457.

In addition to providing pension benefits, the BOCES provides postemployment health insurance coverage and survivor benefits to retired employees and their survivors in accordance with the provision of various employment contracts in effect at the time of retirement. Substantially all of the BOCES' employees may become eligible for these benefits if they reach normal retirement age while working for the BOCES. Health care benefits are provided through plans whose premiums are based on the benefits paid during the year. The cost of providing post-retirement benefits is shared between the BOCES and the retired employee. The BOCES recognizes the cost of providing health insurance by recording its share of insurance premiums as an expenditure.

Short-Term Debt

The BOCES may issue Revenue Anticipation Notes (RAN) in anticipation of the receipt of revenues. These notes are recorded as a liability of the fund that will actually receive the proceeds from the issuance of the notes. The RANs represent a liability that will be extinguished by the use of expendable, available resources of the fund.

The BOCES may issue budget notes up to an amount not to exceed 5% of the amount of the annual budget during any fiscal year for expenditures for which there is an insufficient or no provision made in the annual budget. The budget note must be repaid no later than the close of the second fiscal year succeeding the year in which the note was issued.

June 30, 2021

NOTE 1 – SIGNIFICANT ACCOUNTING POLICIES - Continued

Short-Term Debt - Continued

The BOCES may issue Bond Anticipation Notes (BAN) in anticipation of proceeds from the subsequent sale of bonds. These notes are recorded as current liabilities of the funds that will actually receive the proceeds from the issuance of bonds. State law requires that BANs issued for capital purposes be converted to long-term financing within five years after the original issue date.

The BOCES may issue deficiency notes up to an amount not to exceed 5% of the amount of that same year's annual budget in any fund or funds arising from revenues being less that the amount estimated in the budget for that fiscal year. The deficiency notes may mature no later than the close of the fiscal year following the fiscal year in which they were issued. However, they may mature no later than the close of the second fiscal year after the fiscal year in which they were issued, if the notes were authorized and issued after the adoption of the budget for the fiscal year in which they were issued.

Accrued Liabilities and Long-Term Obligations

Payables, accrued liabilities, and long-term obligations are reported in the BOCES-wide financial statements. In the governmental funds, payables and accrued liabilities are paid in full, in a timely manner, from current financial resources. Claims and judgments, other postemployment benefits payable, and compensated absences that will be paid from governmental funds are reported as a liability in the fund financial statements only to the extent that they are due for payment in the current year. Bonds and other long-term obligations that will be paid from governmental funds are recognized as a liability in the fund financial statements when due.

Long-term obligations represent the BOCES' future obligations or future economic outflows. The liabilities are reported as due in one year or due within more than one year in the Statement of Net Position.

Equity Classifications

BOCES-Wide Statements

In the BOCES-wide statements there are three classes of net position:

Net Investment in Capital Assets – consists of net capital assets (cost less accumulated depreciation) reduced by outstanding balances of related debt obligations from the acquisition, constructions or improvements of those assets.

June 30, 2021

NOTE 1 – SIGNIFICANT ACCOUNTING POLICIES - Continued

Equity Classifications - Continued

Restricted Net Position – reports net position when constraints placed on the assets or deferred outflows of resources are either externally imposed by creditors (such as through debt covenants), grantors, contributors, laws or regulations of other governments, or imposed by law through constitutional provisions or enabling legislation.

Unrestricted Net Position – reports the balance of net position that does not meet the definition of the above two classifications and is deemed to be available for general use by the BOCES.

Fund Statements

In the fund basis statements, there are five classifications of fund balance:

Nonspendable – Includes amounts that cannot be spent because they are either not in spendable form or legally or contractually required to be maintained intact. Nonspendable fund balance includes SMEC contributions of \$14,271 recorded in the General Fund.

Restricted – Includes amounts with constraints placed on the use of resources either externally imposed by creditors, grantors, contributors, or laws or regulations of other governments; or imposed by law through constitutional provisions or enabling legislation. All encumbrances of funds other than the General Fund are classified as restricted fund balance. The BOCES has established the following restricted fund balances:

Employee Benefit Accrued Liability

According to General Municipal Law §6-p, must be used for the payment of accrued employee benefit due an employee upon termination of the employee's service. This reserve may be established by a majority vote of the Board and is funded by budgetary appropriations and such other reserves and funds that may be legally appropriated. This reserve is accounted for in the General Fund.

June 30, 2021

NOTE 1 – SIGNIFICANT ACCOUNTING POLICIES - Continued

Equity Classifications – Continued

Unemployment Insurance

According to General Municipal Law §6-m, must be used to pay the cost of reimbursement to the State Unemployment Insurance Fund for payments made to claimants where the employer has elected to use the benefit reimbursement method. The reserve may be established by Board action and is funded by budgetary appropriations and such other funds as may be legally appropriated. Within sixty days after the end of any fiscal year, excess amounts may either be transferred to another reserve or the excess applied to the appropriations of the next succeeding fiscal year's budget. If the BOCES elects to convert to tax (contribution) basis, excess resources in the fund over the sum sufficient to pay pending claims may be transferred to any other reserve fund. This reserve is accounted for in the General Fund.

Retirement Contributions

According to General Municipal Law §6-r, all expenditures made from the retirement contributions reserve fund must be used for financing retirement contributions to the New York State and Local Employees' Retirement System. This reserve is established by Board resolution and if funded by budgetary appropriation and such other reserves and funds that may be legally appropriated. The reserve must be accounted for separate and apart from all other funds and a detailed report of the operation and condition of the fund must be provided to the Board. This reserve is accounted for in the General Fund. Effective April 1, 2019, a Board may adopt a resolution establishing a sub-fund for contributions to New York State Teachers' Retirement System. During a fiscal year, the Board may authorize payment into the sub-fund of up to 2% of the total covered salaries paid during the preceding fiscal year, with the total amount funded not to exceed 10% of the total covered salaries during the preceding fiscal year. The sub-fund is separately administered, but must comply with all the existing provisions of General Municipal Law §6-r.

June 30, 2021

NOTE 1 – SIGNIFICANT ACCOUNTING POLICIES - Continued

Equity Classifications – Continued

Advanced Technical Equipment

The reserve is authorized by §1950(4)(ee) of the Education Law. The reserve is established by the Board and a vote of a majority of the Boards of the participating districts. The purpose of the reserve is to purchase advanced technology equipment to be used for instruction in state approved careers and technical education. All purchases are subject to approval by the Commission of Education. The maximum amount that may be retained in the reserve is equal to the greatest of 20% of the current career education services budget or \$500,000, provided the total amount shall not exceed \$2,000,000. Any amounts remaining in the reserve at time of liquidation shall be distributed to the participating districts within 90 days. This reserve is accounted for in the Capital Projects Fund.

Restricted Fund Balance includes the following:

General Fund	
Employee Benefit Accrued Liability	\$ 745,154
Retirement Contributions	682,317
Unemployment Insurance	809,905
Capital Projects Fund	
Advanced Technical Equipment	204,990
Debt Reserve - DASNY	3,574
BOCES-wide Capital Project	10,866,154
Total Restricted Funds	\$ 13,312,094

Committed – Includes amounts that can only be used for the specific purposes pursuant to constraints imposed by formal action of the BOCES' highest level of decision-making authority, i.e., the Board of Education. The BOCES has no committed fund balances as of June 30, 2021.

Assigned - Includes amounts that are constrained by the BOCES' intent to be used for specific purposes but are neither restricted nor committed. The purpose of the constraint must be narrower than the purpose of the General Fund, and in funds other than the General Fund, assigned fund balance represents the residual amount of fund balance. Assigned fund balance also includes an amount appropriated to partially fund the subsequent year's budget, as well as encumbrances not classified as restricted at the end of the fiscal year.

June 30, 2021

NOTE 1 – SIGNIFICANT ACCOUNTING POLICIES - Continued

Equity Classifications – Continued

Unassigned - Includes all other General Fund amounts that do not meet the definition of the above four classifications and are deemed to be available for general use by the BOCES and could report a surplus or deficit. In funds other than the General Fund, the unassigned classification is used to report a deficit fund balance resulting from overspending for specific purposes for which amounts had been restricted or assigned.

Order of Use of Fund Balance

The BOCES' policy is to apply expenditures against nonspendable fund balance, restricted fund balance, committed fund balance, assigned fund balance and unassigned fund balance at the end of the fiscal year. For all funds, nonspendable fund balances are determined first and then restricted fund balances for specific purposes are determined. Any remaining fund balance amounts for funds other than the General Fund are classified as assigned fund balance. In the General Fund, committed fund balance is determined next and then assigned. The remaining amounts are reported as unassigned. Assignments of fund balance cannot cause a negative unassigned fund balance.

New Accounting Standards

The BOCES has adopted all current Statements of Governmental Accounting Standards Board (GASB) that are applicable. At June 30, 2021, the BOCES implemented the following new statements issued by GASB:

GASB has issued Statement No. 84, *Fiduciary Activities*, effective for the year ending June 30, 2021.

GASB has issued Statement No. 90, Majority Equity Interests - an, amendment of GASB Statements No. 14 and No. 61, effective for the year ending June 30, 2021.

GASB has issued Statement No. 93, *Replacement of Interbank Offered Rates*, effective for the year ending June 30, 2021, except for GASB No. 93 paragraphs 13-14 effective for the year ending June 30, 2022.

June 30, 2021

NOTE 1 – SIGNIFICANT ACCOUNTING POLICIES - Continued

Future Changes in Accounting Standards

GASB has issued Statement No. 87, *Leases*, effective for the year ending June 30, 2022.

GASB has issued Statement No. 89, Accounting for Interest Cost Incurred before the End of a Construction Period, effective for the year ending June 30, 2022.

GASB has issued Statement No. 91, *Conduit Debt Obligations*, effective for the year ending June 30, 2023.

GASB has issued Statement No. 92, *Omnibus 2020*, effective for the year ending June 30, 2022.

GASB has issued Statement No. 94, *Public-Private and Public-Public Partnerships and Availability Payment Arrangements*, effective for the year ending June 30, 2023.

GASB has issued Statement No. 96, Subscription-Based Information Technology Arrangements, effective for the year ending June 30, 2023.

GASB has issued Statement No. 97, Certain Component Unit Criteria, and Accounting and Financial Reporting for Internal Revenue Code Section 457 Deferred Compensation Plans – an amendment of GASB Statements No. 14 and No. 84, and a supersession of GASB Statement No. 32, effective for the year ending June 30, 2022.

The BOCES will evaluate the impact each of these pronouncements may have on its financial statements and will implement them as applicable and when material.

NOTE 2 – EXPLANATION OF CERTAIN DIFFERENCES BETWEEN FUND STATEMENTS AND BOCES-WIDE STATEMENTS

Due to the differences in the measurement focus and basis of accounting used in the fund statements and the BOCES-wide statements, certain financial transactions are treated differently. The basic financial statements contain a full reconciliation of these items. The differences result primarily from the economic focus of the BOCES-wide statements, compared with the current financial resources focus of the governmental funds.

June 30, 2021

NOTE 2 – EXPLANATION OF CERTAIN DIFFERENCES BETWEEN FUND STATEMENTS AND BOCES-WIDE

STATEMENTS - Continued

Total Fund Balances of Governmental Funds vs. Net Position of Governmental Activities

Total fund balances of the BOCES' governmental funds differ from "net position" of governmental activities reported in the Statement of Net Position. This difference primarily results from the long-term economic focus of the Statement of Net Position versus the solely current financial resources focus of the governmental fund Balance Sheets, as applied to the reporting of capital assets and long-term liabilities, including pensions and other postemployment benefits payable.

Statement of Revenues, Expenditures, and Changes in Fund Balances vs. Statement of Activities

Differences between the funds Statement of Revenues, Expenditures, and Changes in Fund Balances and the Statement of Activities fall into one of five broad categories. The amounts shown below represent:

1. Long-Term Revenue and Expense Differences:

Long-term revenue differences arise because governmental funds report revenues only when they are considered "available," whereas the Statement of Activities reports revenues when earned. Differences in long-term expenses arise because governmental funds report on a modified accrual basis, whereas the accrual basis of accounting is used on the Statement of Activities.

2. Capital Related Differences:

Capital related differences include the difference between proceeds for the sale of capital assets reported on fund statements and the gain or loss on the sale of assets as reported on the Statement of Activities, and the difference between recording an expenditure for the purchase of capital items in the fund statements and depreciation expense on those items as recorded in the Statement of Activities.

3. Long-Term Debt Transactions Differences:

Long-term debt transaction differences occur because both interest and principal payments are recorded as expenditures in the fund statements, whereas interest payments are recorded in the Statement of Activities as incurred and principal payments are recorded as a reduction of liabilities in the Statement of Net Position.

June 30, 2021

NOTE 2 – EXPLANATION OF CERTAIN DIFFERENCES BETWEEN FUND STATEMENTS AND BOCES-WIDE

STATEMENTS - Continued

Statement of Revenues, Expenditures, and Changes in Fund Balances vs. Statement of Activities - Continued

4. Pension Differences:

Pension differences occur as a result of changes in the BOCES' proportion of the collective net pension asset (liability) and differences between the BOCES' contributions and its proportionate share of the total contributions to the pension systems.

5. OPEB Differences:

OPEB differences occur as a result of changes in the BOCES' total OPEB liability and differences between the BOCES' contribution and OPEB expense.

NOTE 3 – CHANGES IN ACCOUNTING PRINCIPLES

For the fiscal year ended June 30, 2021, the BOCES implemented GASB Statement No. 84, *Fiduciary Activities*. The implementation of the statement establishes criteria for identifying fiduciary activities of all BOCES. See Note 17 for the financial statement impact of the implementation of the statement.

NOTE 4 – STEWARDSHIP, COMPLIANCE AND ACCOUNTABILITY

Budgets

Section 1950 of the Education Law requires adoption of final budget by no later than May 15th of the ensuing year.

BOCES administration prepares a proposed administrative, capital and program budget, as applicable, for approval by members of the BOCES board for the General Fund.

Appropriations for educational services are adopted at the program level.

June 30, 2021

NOTE 4 – STEWARDSHIP, COMPLIANCE AND ACCOUNTABILITY - Continued

Budgets - Continued

A tentative administrative budget is provided to the component BOCES for adoption by resolution. Approval of the tentative administrative budget requires the approval of a majority of the component school boards actually voting. During the current year, the administrative budget was approved by a majority of its voting component school boards.

Appropriations lapse at the end of the fiscal year unless expended or encumbered. Encumbrances will lapse if not expended in the subsequent year. The BOCES Board can approve supplementary appropriations based upon requests for additional services and surplus revenues. See the supplemental information schedule "Change from Adopted Budget to Final Budget" for supplementary appropriations during the current year.

Budgets are adopted annually on a basis consistent with GAAP. Appropriations authorized for the year are increased by the amount of encumbrances carried forward from the prior year.

Budgets are established and used for individual capital projects funds expenditures as approved by the component districts. The maximum project amounts authorized is based primarily upon the cost of the project plus any requirements for external borrowings, not annual appropriations. These budgets do not lapse and are carried over to subsequent fiscal years until the completion of the projects.

Special Revenue Funds have not been included in the comparison because they do not have a legally authorized (appropriated) budget.

Encumbrances

Encumbrance accounting is used for budget control and monitoring purposes and is reported as a part of the governmental funds. Under this method, purchase orders, contracts and other commitments for the expenditure of monies are recorded to reserve applicable appropriations. Outstanding encumbrances as of year-end are presented as restrictions or assignments of fund balance and do not represent expenditures or liabilities. These commitments will be honored in the subsequent period. Related expenditures are recognized at that time, as the liability is incurred or the commitment is paid.

June 30, 2021

NOTE 4 – STEWARDSHIP, COMPLIANCE AND ACCOUNTABILITY - Continued

Other

The Special Aid Fund shows an unassigned deficit fund balance of \$36,094. This deficit results mostly from accumulation of unfunded expenditures relating to the Beginning Years Programs.

NOTE 5 – CASH AND CASH EQUIVALENTS – CUSTODIAL CREDIT, CONCENTRATION OF CREDIT, INTEREST RATE, AND FOREIGN CURRENCY RISKS

Cash

Custodial credit risk is the risk that in the event of a bank failure, the BOCES' deposits may not be returned to it. While the BOCES does not have a specific policy for custodial credit risk, New York State statutes govern the BOCES' investment policies, as discussed previously in these Notes.

The BOCES' aggregate bank balances (disclosed in the financial statements) included balances not covered by depository insurance at year-end, collateralized as follows:

Uncollateralized \$ -

Collateralized with securities held by the pledging financial institution, or its trust department or agent, but not in the BOCES' name. \$ 47,725,147

Restricted cash represents cash and cash equivalents where use is limited by legal requirements. These assets represent amounts required by statute to be reserved for various purposes. Restricted cash as of year-end includes \$2,237,376 restricted for various fund balance reserves in the General Fund, \$2,498,732 restricted for the voter approved capital project and reserves in the Capital Projects Fund within the governmental funds and \$34,041,290 restricted for St. Lawrence-Lewis Counties School District Employees Workers' Compensation Plan and Medical Plan in the Fiduciary Fund.

June 30, 2021

NOTE 5 – CASH AND CASH EQUIVALENTS – CUSTODIAL CREDIT, CONCENTRATION OF CREDIT, INTEREST RATE, AND FOREIGN CURRENCY RISKS - Continued

Cash - Continued

Deposits are valued at cost or cost plus interest and are categorized as either (1) insured, or for which the securities are held by the BOCES' agent in the BOCES' name, (2) collateralized, and for which the securities are held by the pledging financial institution's trust department or agent in the BOCES' name, or (3) uncollateralized. At June 30, 2021 all deposits were fully insured and collateralized by the BOCES' agent.

BOCES follows an investment and deposit policy, the overall objective of which is to adequately safeguard the principal amount of funds invested or deposited; conformance with Federal, State, and other legal requirements; and provide sufficient liquidity of invested funds in order to meet obligations as they become due. Oversight of investment activity is the responsibility of the Business Administrator of BOCES.

The BOCES does not typically purchase investments for long enough duration to cause it to believe that it is exposed to any material interest rate risk.

The BOCES does not typically purchase investments denominated in a foreign currency and is not exposed to foreign currency.

NOTE 6 – INVESTMENTS

The BOCES considers all highly liquid investments (including restricted assets) with original maturities of one year or less when purchased to be cash equivalents. The BOCES' investment policy for these investments is also governed by New York State statutes.

Total investments as of year-end were valued at an amortized cost of \$2,083,722 in the General Fund and \$14,052,630 in the Capital Projects Fund. Investments consist of United States Treasury Notes/Bonds and are carried at amortized costs due to remaining maturities at time of purchase of one year or less.

June 30, 2021

NOTE 7 – CAPITAL ASSETS

Capital asset balances and activity were as follows:

Governmental Activities	Beginning Balance	Additions	Retirements / Reclassifications	Ending Balance
Capital Assets That Are Not Depreciat	ed:			
Land	\$ 576,295	\$ -	\$ -	\$ 576,295
Construction-in-Progress	3,501,534	32,469,946	-	35,971,480
Total Nondepreciable Assets	4,077,829	32,469,946		36,547,775
Capital Assets That Are Depreciated:				
Site Improvements	2,382,952	-	-	2,382,952
Buildings & Improvements	30,836,815	-	-	30,836,815
Furniture and Equipment	9,483,511	45,148	-	9,528,659
Capital Leases	3,084,366	541,561	(1,291,702)	2,334,225
Total Depreciable Assets	45,787,644	586,709	(1,291,702)	45,082,651
Less Accumulated Depreciation				
Site Improvements	1,046,985	112,876	_	1,159,861
Buildings & Improvements	10,662,914	887,124	_	11,550,038
Furniture and Equipment	7,027,590	706,128	-	7,733,718
Capital Leases	2,395,645	240,268	(1,291,702)	1,344,211
Total Accumulated Depreciation	21,133,134	1,946,396	(1,291,702)	21,787,828
Total Depreciable Assets, Net	24,654,510	(1,359,687)		23,294,823
Capital Assets, Net	\$ 28,732,339	\$ 31,110,259	\$ -	\$ 59,842,598
Depreciation expense was charge	d to governmen	tal functions as	follows:	
Administration				\$ 24,643
Occupational Instruction				800,272
Instruction for Special Education	•			62,087
Itinerant Services	L			*
				2,755
General Instruction				231,896
Instructional Support				725,693
Other Services			_	99,050
Total Depreciation Expense			=	\$ 1,946,396

June 30, 2021

NOTE 8 – SHORT-TERM DEBT

Transactions in short-term debt for the year are summarized below:

	Maturity	Stated Interest Rate	Beginning Balance		Issued	Redeemed		Ending Balance		
RAN	6/17/2022	1.00%	\$	-	\$5,500,000	\$	-	\$	5,500,000	
RAN	6/18/2021	1.50%		7,000,000			7,000,000			
			\$	7,000,000	\$5,500,000	\$	7,000,000	\$	5,500,000	
		rm debt for the	e ye	ar was comp	posed of:			¢	105 000	
	st Paid	4		-				\$	105,000	
		ued in the Prio							-	
Plus:	Interest Accr	ued in the Cur	rent	Year					-	
Total	Interest on S	hort-Term De	bt					\$	105,000	

The RAN was issued in anticipation of the collection of Federal and State aid receivables.

June 30, 2021

NOTE 9 – LONG-TERM DEBT OBLIGATIONS

In the fund financial statements, governmental funds recognize bond premiums and discounts during the current period. The face amount of debt issued is reported as other financing sources. Premiums received on debt issuances are reported as other financing sources while discounts on debt issuances are reported as other financing uses. Further, the unmatured principal of general long-term debt does not require current appropriation and expenditure of governmental fund financial resources.

Serial Bonds

The BOCES borrows money in order to acquire land or equipment, construct buildings, or make improvements. This enables the cost of these capital assets to be borne by the present and future taxpayers receiving the benefit of the capital assets. These long-term liabilities are full faith and credit debt of the local government. The provisions will be in the General Fund's future budgets for capital indebtedness.

Long-term liability balances and activity for the year are summarized below:

Governmental Activities	Beginning Balances	Additions	Reductions	Ending Balances	Amount Due Within One Year
Bonds and Notes Payable General Obligation Debt NYS Dormitory Authority					
Bonds	\$ 8,775,000	\$ 42,050,000	\$ 5,350,000	\$ 45,475,000	\$1,885,000
Premium on Bonds	194,577	6,327,702	336,403	6,185,876	302,958
Lease - Purchase Obligations	884,898	336,964	354,510	867,352	287,861
Total Bonds & Notes Payable	9,854,475	48,714,666	6,040,913	52,528,228	2,475,819
Other Liabilities					
Compensated Absences Payable Other Postemployment	1,630,520	-	33,955	1,596,565	-
Benefits Liability Net Pension Liability -	211,310,261	67,503,104	-	278,813,365	-
Proportionate Share	8,480,162	-	5,236,636	3,243,526	-
Total Other Liabilities	221,420,943	67,503,104	5,270,591	283,653,456	
Total Governmental Activities	\$231,275,418	\$116,217,770	\$ 11,311,504	\$336,181,684	\$2,475,819

June 30, 2021

NOTE 9 – LONG-TERM DEBT OBLIGATIONS - Continued

The General Fund has typically been used to liquidate long-term liabilities such as compensated absences and other postemployment benefits.

Existing serial and statutory bond obligations:

			Stated Interest	t
Description	Issue Date	Final Maturity	Rate (%)	Balance
NYS Dormitory Authority Bonds - 2015	06/10/15	08/15/26	2-5%	\$ 3,870,000
NYS Dormitory Authority Bonds - 2021 Refunding	05/05/21	08/15/30	2-4%	3,415,000
NYS Dormitory Authority Bonds - Series 2020A	07/17/20	08/15/42	4-5%	18,535,000
NYS Dormitory Authority Bonds - Series 2020B	12/02/20	08/15/50	4-5%	19,655,000
				\$45,475,000

The following is a summary of debt service requirements for the year-end June 30:

	Principal	Interest	Total
2022	\$ 1,885,000	\$ 1,882,257	\$ 3,767,257
2023	1,980,000	1,787,006	3,767,006
2024	2,050,000	1,714,625	3,764,625
2025	2,140,000	1,633,913	3,773,913
2026	2,225,000	1,548,450	3,773,450
2027-2031	8,045,000	6,525,800	14,570,800
2032-2036	7,990,000	4,815,800	12,805,800
2037-2041	9,730,000	3,084,000	12,814,000
2042-2046	5,145,000	1,436,400	6,581,400
2047-2050	4,285,000	436,800	4,721,800
Total	\$ 45,475,000	\$ 24,865,051	\$ 70,340,051

June 30, 2021

NOTE 9 – LONG-TERM DEBT OBLIGATIONS - Continued

Interest on long-term debt for the year was composed of:

Interest Paid	\$ 1,221,513
Plus: Interest Prepaid in the Prior Year	45,042
Plus: Interest Accrued in the Current Year	370,508
Total Interest on Long-Term Debt	\$ 1,637,063

The following is a summary of capital lease obligations for the year ended June 30, 2021:

2022	\$ 287,861
2023	273,475
2024	196,918
2025	121,455
2026	 71,585
Total Minimum Lease Payments	951,294
Less Amount Representing Interest	(83,942)
Total	\$ 867,352

Advanced Refunding

On May 19, 2021, the BOCES issued \$3,415,000 of general obligation refunding bonds to advance refund the 2011 Serial Construction Bond. The purpose of the refunding was to lower interest rates and provide taxpayer savings. As a result, the refunded bonds are considered to be defeased and the proceeds of the new bonds were placed in an irrevocable trust to provide for all future debt service payments on the portion of the old bonds that were refunded. Accordingly, the trust account assets and the liability of the defeased debt have been removed from the government-wide financial statements. At June 30, 2021, the amount of outstanding defeased bonds totaled \$3,845,000. This advance refunding was undertaken to reduce total debt service payments over the next eight years by \$832,769 and resulted in an economic gain of \$502,169.

June 30, 2021

NOTE 10 – PENSION PLANS

General Information

The BOCES participates in the New York State Teachers' Retirement System (NYSTRS) and the New York State Employees' Retirement System (NYSERS). These are cost-sharing multiple employer public employee defined benefit retirement systems. The Systems offer a wide range of plans and benefits, which are related to years of service and final average salary, vesting of retirement benefits, death, and disability.

Teachers' Retirement System (TRS) Plan Description

The BOCES participates in the New York State Teachers' Retirement System (TRS). This is a cost-sharing multiple-employer retirement system. The System provides retirement benefits, as well as death and disability benefits, to plan members and beneficiaries as authorized by the Education Law and the Retirement and Social Security Law of the State of New York. The System is governed by a 10 member Board of Trustees. System benefits are established under New York State Law. Membership is mandatory and automatic for all full-time teachers, teaching assistants, guidance counselors and administrators employed in New York Public Schools and BOCES who elected to participate in TRS. Once a public employer elects to participate in the System, the election is irrevocable. The New York State Constitution provides that pension membership is a contractual relationship and plan benefits cannot be diminished or impaired. Benefits can be changed for future members only by enactment of a State statute. Additional information regarding the System, may be obtained by writing to the New York State Teachers' Retirement System, 10 Corporate Woods Drive, Albany, NY 12211-2395 or by referring to the NYSTRS Comprehensive Annual Financial report which can be found on the System's website at www.nystrs.org.

June 30, 2021

NOTE 10 – PENSION PLANS - Continued

Employees' Retirement System (ERS) Plan Description

The BOCES participates in the New York State and Local Employees' Retirement System (ERS). This is a cost-sharing multiple-employer retirement system. The System provides retirement benefits as well as death and disability benefits. The net position of the System is held in the New York State Common Retirement Fund (the Fund), which was established to hold all net assets and record changes in plan net position allocated to the System. The Comptroller of the State of New York serves as the trustee of the Fund and is the administrative head of the System. System benefits are established under the provisions of the New York State Retirement and Social Security Law (RSSL). Once a public employer elects to participate in the System, the election is irrevocable. The New York State Constitution provides that pension membership is a contractual relationship and plan benefits cannot be diminished or impaired. Benefits can be changed for future members only by enactment of a State statute. The BOCES also participates in the Public Employees' Group Life Insurance Plan (GLIP), which provides death benefits in the form of life insurance. The System is included in the State's financial report as a pension trust fund. That report, including information with regard to benefits provided, may be found www.osc.state.ny.us/retire/publications/index.php or obtained by writing to the New York State and Local Retirement System, 110 State Street, Albany, NY 12244.

TRS Benefits Provided

Benefits

The benefits provided to members of the System are established by New York State law and may be amended only by the Legislature with the Governor's approval. Benefit provisions vary depending on date of membership and are subdivided into the following six classes:

Tier 1

Members who last joined prior to July 1, 1973 are covered by the provisions of Article 11 of the Education Law.

Tier 2

Members who last joined on or after July 1, 1973 and prior to July 27, 1976 are covered by the provisions of Article 11 of the Education Law and Article 11 of the Retirement and Social Security Law (RSSL).

June 30, 2021

NOTE 10 – PENSION PLANS - Continued

TRS Benefits Provided - Continued

Tier 3

Members who last joined on or after July 27, 1976 and prior to September 1, 1983 are covered by the provisions of Article 14 and Article 15 of the RSSL.

Tier 4

Members who last joined on or after September 1, 1983 and prior to January 1, 2010 are covered by the provisions of Article 15 of the RSSL.

Tier 5

Members who joined on or after January 1, 2010 and prior to April 1, 2012 are covered by the provisions of Article 15 of the RSSL.

Tier 6

Members who joined on or after April 1, 2012 are covered by the provisions of Article 15 of the RSSL.

Service Retirements

Tier 1 members are eligible, beginning at age 55, for a service retirement allowance of approximately 2% per year of credited service times final average salary.

Under Article 19 of the RSSL, eligible Tier 1 and 2 members can receive additional service credit of one-twelfth of a year for each year of retirement credit as of the date of retirement or death up to a maximum of 2 additional years.

Tiers 2 through 5 are eligible for the same but with the following limitations: (1) Tiers 2 through 4 members receive an unreduced benefit for retirement at age 62 or retirement at ages 55 through 61 with 30 years of service or reduced benefit for retirement at ages 55 through 61 with less than 30 years of service. (2) Tier 5 members receive an unreduced benefit for retirement at age 62 or retirement at ages 57 through 61 with 30 years of service. They receive a reduced benefit for retirement at age 55 and 56 regardless of service credit, or ages 57 through 61 with less than 30 years of service.

June 30, 2021

NOTE 10 – PENSION PLANS - Continued

TRS Benefits Provided - Continued

Tier 6 members are eligible for a service retirement allowance of 1.75% per year of credited service for the first 20 years of service plus 2% per year for years of service in excess of 20 years times final average salary. Tier 6 members receive an unreduced benefit for retirement at age 63. They receive a reduced benefit at ages 55-62 regardless of service credit.

Vested Benefits

Retirement benefits vest after 5 years of credited service except for Tier 5 and 6 where 10 years of credited service are required. Benefits are payable at age 55 or greater with the limitations previously noted for service retirements.

Disability Retirement

Members are eligible for disability retirement benefits after 10 years of credited New York State service except for Tier 3 where disability retirement is permissible after 5 years of credited New York State service pursuant to the provisions of Article 14 of the RSSL. The Tier 3 benefit is integrated with Social Security.

Death Benefits

Death benefits are paid to the beneficiary of active members who die in service. The benefit is based on final salary and the number of years of credited service.

Prior Service

After 2 years of membership, members of all tiers may claim and receive credit for prior New York State public or teaching service. Only Tier 1 and 2 members may, under certain conditions, claim out-of-state service.

Tier Reinstatement

In accordance with Chapter 640 of the Laws of 1998, any active member who had a prior membership may elect to be reinstated to their original date and Tier of membership.

June 30, 2021

NOTE 10 – PENSION PLANS - Continued

TRS Benefits Provided - Continued

Permanent Cost-of-Living Adjustment (COLA)

Section 532-a of the Education Law provides a permanent cost-of-living benefit to both current and future retired members. This benefit will be paid commencing September of each year to retired members who have attained age 62 and have been retired for 5 years or attained age 55 and have been retired for 10 years. Disability retirees must have been retired for 5 years, regardless of age, to be eligible. The annual COLA percentage is equal to 50% of the increase in the consumer price index, not to exceed 3% nor be lower than 1%. It is applied to the first eighteen thousand dollars of annual benefit. The applicable percentage payable beginning September 2019 is 1.0%. Members who retired prior to July 1, 1970 are eligible for a minimum benefit of seventeen thousand five hundred dollars for 35 years of credited full-time New York State service. Certain members who retire pursuant to the provisions of Article 14 of the RSSL are eligible for automatic cost-of-living supplementation based on the increase in the consumer price index with a maximum per annum increase of 3%.

ERS Benefits Provided

Benefits

The System provides retirement benefits as well as death and disability benefits.

Tier 1 and 2

Eligibility: Tier 1 members, with the exception of those retiring under special retirement plans, must be at least age 55 to be eligible to collect a retirement benefit. There is no minimum service requirement for Tier 1 members. Tier 2 members, with the exception of those retiring under special retirement plans, must have 5 years of service and be at least age 55 to be eligible to collect a retirement benefit. The age at which full benefits may be collected for Tier 1 is 55, and the full benefit age for Tier 2 is 62.

June 30, 2021

NOTE 10 – PENSION PLANS - Continued

ERS Benefits Provided - Continued

Tier 1 and 2

Final average salary is the average of the wages earned in the 3 highest consecutive years of employment. For Tier 1 members who joined on or after June 17, 1971, each year's compensation in the final average salary calculation is limited to no more than 20 percent greater than the previous year. For Tier 2 members, each year of final average salary is limited to no more than 20 percent of the average of the previous two years.

Tier 3, 4, and 5

Eligibility: Tier 3 and 4 members, with the exception of those retiring under special retirement plans, must have 5 years of service and be at least age 55 to be eligible to collect a retirement benefit. Tier 5 members, with the exception of those retiring under special retirement plans, must have 10 years of service and be at least age 55 to be eligible to collect a retirement benefit. The full benefit age for Tier 3, 4 and 5 is 62.

Benefit Calculation: Generally, the benefit is 1.67 percent of final average salary for each year of service if the member retires with less than 20 years. If a member retires with between 20 and 30 years of service, the benefit is 2 percent of final average salary for each year of service. If a member retires with more than 30 years of service, an additional benefit of 1.5 percent of final average salary is applied for each year of service over 30 years. Tier 3 and 4 members with five or more years of service and Tier 5 members with 10 or more years of service can retire as early as age 55 with reduced benefits. Tier 3 and 4 members age 55 or older with 30 or more years of service can retire with no reduction in benefits.

Final average salary is the average of the wages earned in the 3 highest consecutive years of employment. For Tier 3, 4 and 5 members, each year's compensation used in the final average salary calculation is limited to no more than 10 percent greater than the average of the previous 2 years.

Tier 6

Eligibility: Tier 6 members, with the exception of those retiring under special retirement plans, must have 10 years of service and be at least age 55 to be eligible to collect a retirement benefit. The full benefit age for Tier 6 is 63 for ERS members.

June 30, 2021

NOTE 10 – PENSION PLANS - Continued

ERS Benefits Provided - Continued

Benefit Calculation: Generally, the benefit is 1.67 percent of final average salary for each year of service if the member retires with less than 20 years. If a member retires with 20 years of service, the benefit is 1.75 percent of final average salary for each year of service. If a member retires with more than 20 years of service, an additional benefit of 2 percent of final average salary is applied for each year of service over 20 years. Tier 6 members with 10 or more years of service can retire as early as age 55 with reduced benefits.

Final average salary is the average of the wages earned in the five highest consecutive years of employment. For Tier 6 members, each year's compensation used in the final average salary calculation is limited to no more than 10 percent greater than the average of the previous four years.

Vested Benefits

Members who joined the System prior to January 1, 2010 need five years of service to be 100 percent vested. Members who joined on or after January 1, 2010 require ten years of service credit to be 100 percent vested.

Disability Retirement Benefits

Disability retirement benefits are available to ERS members unable to perform their job duties because of permanent physical or mental incapacity. There are three general types of disability benefits: ordinary, performance of duty, and accidental disability benefits. Eligibility, benefit amounts, and other rules such as any offset of other benefits depend on a member's tier, years of service, and plan.

Ordinary Death Benefits

Death benefits are payable upon the death, before retirement, of a member who meets eligibility requirements as set forth by law. The first \$50,000 of an ordinary death benefit is paid in the form of group term life insurance. The benefit is generally three times the member's annual salary. For most members, there is also a reduced post-retirement ordinary death benefit available.

June 30, 2021

NOTE 10 – PENSION PLANS - Continued

ERS Benefits Provided - Continued

Post-Retirement Benefit Increases

A cost-of-living adjustment is provided annually to: (i) all retirees who have attained age 62 and have been retired for five years; (ii) all retirees who have attained age 55 and have been retired for 10 years; (iii) all disability retirees, regard less of age, who have been retired for five years; (iv) ERS recipients of an accidental death benefit, regardless of age, who have been receiving such benefit for five years and (v) the spouse of a deceased retiree receiving a lifetime benefit under an option elected by the retiree at retirement. An eligible spouse is entitled to one- half the cost-of-living adjustment amount that would have been paid to the retiree when the retiree would have met the eligibility criteria. This cost-of-living adjustment is a percentage of the annual retirement benefit of the eligible retiree as computed on a base benefit amount not to exceed \$18,000 of the annual retirement benefit. The cost-of-living percentage shall be 50 percent of the annual Consumer Price Index as published by the U.S. Bureau of Labor but cannot be less than 1 percent or exceed 3 percent.

Funding Policies

The Systems are noncontributory except for employees who joined after July 27, 1976, who contribute 3 percent of their salary for the first ten years of membership, and employees who joined on or after January 1, 2010 who generally contribute 3.0% to 3.5% of their salary for their entire length of service. In addition, employee contribution rates under ERS tier VI vary based on a sliding salary scale. For TRS, contribution rates are established annually by the New York State Teachers' Retirement Board pursuant to Article 11 of the Education Law. For ERS, the Comptroller annually certifies the actuarially determined rates expressly used in computing the employers' contributions for the ERS' fiscal year ended March 31. The BOCES paid 100% of the required contributions as billed by the TRS and ERS for the current year and each of the two preceding years. (The BOCES chose to prepay the required contributions by December 15, 2020 and received an overall discount of \$10,323.)

The BOCES' share of the required contributions, based on covered payroll paid for the current and two preceding years were:

	NYSTRS	NYSERS		
2020-2021	\$ 1,748,103	\$ 1,250,225		
2019-2020	2,043,352	1,200,403		
2018-2019	1,901,178	1,155,106		

June 30, 2021

NOTE 10 – PENSION PLANS - Continued

Funding Policies - Continued

Since 1989, the NYSERS billings have been based on Chapter 62 of the Laws of 1989 of the State of New York. This legislation requires participating employers to make payments on a current basis, while amortizing existing unpaid amounts relating to the System's fiscal years ended March 31, 1988 and 1989 over a 17-year period, with an 8.75% interest factor added. Local governments were given the option to prepay this liability, which the BOCES exercised.

Pension Assets, Pension Liabilities, Pension Expense, and Deferred Outflows of Resources and Deferred Inflows of Resources Related to Pensions

At June 30, 2021, the BOCES' reported the following asset (liability) for its proportionate share of the net pension asset (liability) for each of the Systems. The net pension asset (liability) was measured as of March 31, 2021 for ERS and June 30, 2020 for TRS. The total pension asset (liability) used to calculate the net pension asset (liability) was determined by an actuarial valuation. The BOCES' proportion of the net pension asset (liability) was based on a projection of the BOCES' long-term share of contributions to the Systems relative to the projected contributions of all participating members, actuarially determined. This information was provided by the ERS and TRS Systems in reports provided to the BOCES.

		ERS	TRS
Measurement Date	Mar	ch 31, 2021	June 30, 2020
BOCES' Proportionate Share of the Net Pension			
Asset (Liability)	\$	(31,391)	\$ (3,212,135)
BOCES' Portion (%) of the Plan's Total			
Net Pension Asset (Liability)	0	.0315254%	0.116244%
Change in Proportion (%) Since the Prior Measurement Date	-0	.0004987%	0.000973%

June 30, 2021

NOTE 10 – PENSION PLANS - Continued

Pension Assets, Pension Liabilities, Pension Expense, and Deferred Outflows of Resources and Deferred Inflows of Resources Related to Pensions - Continued

For the year ended June 30, 2021, the BOCES' recognized pension expense (credit) of \$(528,080) for ERS and \$2,698,008 for TRS. At June 30, 2021, the BOCES' reported deferred outflows of resources and deferred inflows of resources related to pensions from the following sources:

	Deferred Outflows of Resources			Deferred Inflows of Resources				
		ERS		TRS	ERS			TRS
Differences Between Expected and Actual Experience	\$	383,370	\$	2,814,473	\$	-	\$	164,616
Changes of Assumptions		5,771,810		4,062,604		108,858		1,448,106
Net Difference Between Projected and Actual Earnings on Pension Plan Investments		4,099,368		2,097,806		13,116,739		-
Changes in Proportion and Differences Between the BOCES' Contributions and Proportionate Share of Contributions		61,153		274,116		153,477		70,159
BOCES' Contributions Subsequent to the Measurement Date		374,078		1,679,793		_		
Total	\$	10,689,779	\$	10,928,792	\$	13,379,074	\$	1,682,881

BOCES' contributions subsequent to the measurement date will be recognized as a reduction of the net pension asset (liability) in the year ended June 30, 2022, if applicable. Other amounts reported as deferred outflows of resources and deferred inflows of resources related to pensions will be recognized in pension expense for the year ended as follows:

	ERS	TRS
2022	\$ (559,893)	\$ 1,303,579
2023	(219,338)	2,578,234
2024	(526,524)	2,128,466
2025	(1,757,618)	1,324,090
2026	-	87,768
Thereafter	-	143,981

June 30, 2021

NOTE 10 – PENSION PLANS - Continued

Actuarial Assumptions

The total pension asset (liability) as of the measurement date was determined by using an actuarial valuation as noted in the table below, with update procedures used to roll forward the total pension asset (liability) to the measurement date.

Significant actuarial assumptions used in the valuations were as follows:

	ERS	TRS
Measurement Date	March 31, 2021	June 30, 2020
Actuarial Valuation Date	April 1, 2020	June 30, 2019
Interest Rate	5.9%	7.1%
Salary Scale	4.4%	1.3%
Decrement Tables	April 1, 2015 - March 31, 2020 System's Experience	July 1, 2009 - June 30, 2014 System's Experience
Inflation Rate	2.7%	2.2%

For ERS, annuitant mortality rates are based on April 1, 2015 – March 31, 2020 System's experience with adjustments for mortality improvements based on Society of Actuaries' Scale MP-2020. For TRS, annuitant mortality rates are based on July 1, 2009 – June 30, 2014 System's experience with adjustments for mortality improvements based on Society of Actuaries' Scale MP-2019.

For ERS, the actuarial assumptions used in the April 1, 2020 valuation are based on the results of an actuarial experience study for the period April 1, 2015 – March 31, 2020. For TRS, the actuarial assumptions used in the June 30, 2019 valuation are based on the results of an actuarial experience study for the period July 1, 2009 – June 30, 2014.

The long-term rate of return on pension plan investments was determined using a building-block method in which best estimate ranges of expected future real rates of return (expected returns net of investment expense and inflation) are developed for each major asset class. These ranges are combined to produce the long term expected rate of return by weighting the expected future real rates of return by each target asset allocation percentage and by adding expected inflation.

June 30, 2021

NOTE 10 - PENSION PLANS - Continued

Actuarial Assumptions - Continued

Best estimates of the arithmetic real rates of return for each major asset class included in the target asset allocation are as follows:

	ERS	TRS	
Measurement Date	March 31, 2021	June 30, 2020	
Asset Type			
Domestic Equity	4.05%	7.10%	
International Equity	6.30%	7.70%	
Private Equity	6.75%	10.40%	
Global Equity		7.40%	
Real Estate	4.95%	6.80%	
Opportunistic / Absolute Return Strategies Portfolio	4.50%		
Credit	3.63%		
Real Assets	5.95%		
Cash	0.50%	0.70%	
Private Debt		5.20%	
Real Estate Debt		3.60%	
Domestic Fixed Income Securities		1.80%	
Global Bonds		1.00%	
High-Yield Bonds		3.90%	

Discount Rate

The discount rate used to calculate the total pension asset (liability) was 5.9% for ERS and 7.1% for TRS. The projection of cash flows used to determine the discount rate assumes that contributions from plan members will be made at the current contribution rates and that contributions from employers will be made at statutorily required rates, actuarially determined. Based upon the assumptions, the Systems' fiduciary net position was projected to be available to make all projected future benefit payments of current plan members. Therefore, the long term expected rate of return on pension plan investments was applied to all periods of projected benefit payments to determine the total pension asset (liability).

June 30, 2021

NOTE 10 - PENSION PLANS - Continued

Sensitivity of the Proportionate Share of the Net Pension Asset (Liability) to the Discount Rate Assumption

The following presents the BOCES' proportionate share of the net pension asset (liability) calculated using the discount rate of 5.9% for ERS and 7.1% for TRS, as well as what the BOCES' proportionate share of the net pension asset (liability) would be if it were calculated using a discount rate that is 1-percentage point lower (4.9% for ERS and 6.1% for TRS) or 1-percentage point higher (6.9% for ERS and 8.1% for TRS) than the current rate:

ERS	1% Decrease (4.9%)	Current Assumption (5.9%)	1% Increase (6.9%)
Employer's Proportionate Share of the Net Pension Asset (Liability)	\$ (8,712,954)	\$ (31,391)	\$ 7,975,042
TRS	Current 1% Decrease Assumption (6.1%) (7.1%)		1% Increase (8.1%)
Employer's Proportionate Share of the Net Pension Asset (Liability)	\$ (20,289,952)	\$ (3,212,135)	\$ 11,120,481

Pension Plan Fiduciary Net Position

The components of the current year net pension asset (liability) of the employers as of the respective measurement dates, were as follows:

	ERS		(In Thousands) TRS		Total	
Measurement Date Employer's Total Pension Asset (Liability) Plan Net Position	\$ (220	,680,157) ,580,583	\$	June 30, 2020 (123,242,776) 120,479,505	\$	(343,922,933) 341,060,088
Employer's Net Pension Asset (Liability)	\$	(99,574)	\$	(2,763,271)	\$	(2,862,845)
Ratio of Plan Net Position to the Employer's Total Pension Asset (Liability)		99.95%		97.76%		

June 30, 2021

NOTE 10 – PENSION PLANS - Continued

Payables to the Pension Plan

For ERS, employer contributions are paid annually based on the System's fiscal year which ends on March 31. Accrued retirement contributions as of June 30, 2021 represent the projected employer contribution for the period of April 1, 2021 through June 30, 2021 based on paid ERS wages multiplied by the employer's contribution rate, by tier. Accrued retirement contributions as of June 30, 2021 amounted to \$374,078. Employee contributions are remitted monthly.

For TRS, employer and employee contributions for the fiscal year ended June 30, 2021 are paid to the System in September, October and November 2021 through a state aid intercept. Accrued retirement contributions as of June 30, 2021 represent employee and employer contributions for the fiscal year ended June 30, 2021 based on paid TRS wages multiplied by the employer's contribution rate, by tier and employee contributions for the fiscal year as reported to the TRS System. Accrued retirement contributions as of June 30, 2021 amounted to \$1,932,250.

NOTE 11 – INTERFUND TRANSACTIONS – GOVERNMENTAL FUNDS

Interfund balances at June 30, 2021 are as follows:

	Interfund		Interfund			
	Receivables	Payables	Revenues	Expenditures		
General	\$ 3,670,335	\$ -	\$ 62,950	\$ 100,000		
Special Aid	-	1,359,462	-	-		
Capital Projects		2,310,873	100,000	62,950		
Total	\$ 3,670,335	\$ 3,670,335	\$ 162,950	\$ 162,950		

The BOCES typically loans resources between funds for the purpose of mitigating the effects of transient cash flow issues. The General Fund advanced funds to the Special Aid Fund to provide temporary cash until New York State has reimbursed the grant programs. Unexpended funds from a capital project are transferred to the General Fund upon completion.

June 30, 2021

NOTE 12 – FUND BALANCE EQUITY

The following is a summary of the Governmental Funds fund balances (deficits) of the BOCES at June 30, 2021:

Fund Balances (Deficits)	(General	Sp	ecial Aid	Capital Projects	G	Total overnmental Funds
Nonspendable	\$	14,271	\$	-	\$ -	\$	14,271
Restricted							
Employee Benefit Accrued Liability		745,154		-	-		745,154
Retirement Contributions		682,317		-	-		682,317
Unemployment Insurance		809,905		-	-		809,905
Advanced Technical Equipment		-		-	204,990		204,990
Debt Reserve - DASNY		-		-	3,574		3,574
BOCES-wide Capital Projects		-		-	10,866,154		10,866,154
Unassigned (Deficit)							
Special Aid				(36,094)			(36,094)
Total Governmental Fund Balances							
(Deficits)	\$ 2	2,251,647	\$	(36,094)	\$ 11,074,718	\$	13,290,271

NOTE 13 – POSTEMPLOYMENT (HEALTH INSURANCE) BENEFITS

General Information about the OPEB Plan

Plan Description – The BOCES' defined benefit OPEB plan, provides OPEB for all permanent full-time employees of the BOCES. The plan is a single-employer defined benefit OPEB plan administered by the BOCES. Article 11 of the State Compiled Statutes grants the authority to establish and amend the benefit terms and financing requirements to the BOCES Board, subject to applicable collective bargaining and employment agreements, and Board of Education policy. The plan does not issue a separate financial report since there are no assets legally segregated for the sole purpose of paying benefits under the Plan. No assets are accumulated in a trust that meets the criteria in paragraph 4 of Statement 75.

Benefits Provided – The BOCES provides healthcare benefits for retirees and their dependents. The benefit terms are dependent on which contract each employee falls under. The specifics of each contract are on file at the BOCES offices and are available upon request.

June 30, 2021

NOTE 13 – POSTEMPLOYMENT (HEALTH INSURANCE) BENEFITS - Continued

General Information about the OPEB Plan - Continued

Employees Covered by Benefit Terms – At June 30, 2021, the following employees were covered by the benefit terms:

Inactive employees or beneficiaries currently receiving benefit payments	431
Inactive employees entitled to but not yet receiving benefit payments	-
Active employees	590
Total Covered Employees	1,021

The BOCES provides two self-insured traditional indemnity plans to eligible retirees and dependents through the St. Lawrence-Lewis Health Insurance Consortium (the Plan). The Plan allows eligible BOCES' employees and spouses to continue health coverage upon retirement. Separate financial statements are issued for the Plan.

All active employees and retirees are subject to the following eligibility and contribution requirements:

Administration

- Eligibility for postretirement benefits for NYS TRS and NYS ERS employees requires a minimum age of 55 with at least 10 years of service with the BOCES or one of its component districts to be eligible for the BOCES post-employment health plan.
- Plan: Rider 11
- All retirees who retire prior to 7/1/2017 are required to contribute 0% of the individual premium. All retirees who retire between 7/1/2017 and 6/30/24 are required to contribute 10% of the individual plan premium amount. All retirees who retire on or after 7/1/2024 are required to contribute 11% of the individual plan premium amount.
- All spouses are required to contribute 75% of the difference between the individual and family premiums.
- Surviving spouses may only continue coverage through COBRA for 18 months.

June 30, 2021

NOTE 13 – POSTEMPLOYMENT (HEALTH INSURANCE)

BENEFITS - Continued

General Information about the OPEB Plan - Continued

Non-Unit

- Eligibility for postretirement benefits for NYS TRS and NYS ERS employees must be a least age 55 with at least 10 years of service with the BOCES or one of its component districts to be eligible for the BOCES post-employment health plan.
- Plan: Rider 11
- All retirees who retire prior to 7/1/2017 are required to contribute 0% of the individual premium. All retirees who retire between 7/1/2017 and 6/30/24 are required to contribute 5% of the individual plan premium amount. All retirees who retire on or after 7/1/2024 are required to contribute 6% of the individual plan premium amount.
- All spouses are required to contribute 75% of the difference between the individual and family premiums.
- Surviving spouses may only continue coverage through COBRA for 18 months.

Federation

- NYS TRS members retiring on or after 7/1/2022 must have at least 10 years of continuous service with the BOCES. All other members retiring prior to 7/1/2022 must be at least age 55 with at least 5 years of service with the BOCES to be eligible for the BOCES postemployment health plan.
- Plan: Rider 10
- All retirees are required to contribute 0% of the individual premium.
- All spouses are required to contribute 75% of the difference between the individual and family premiums.
- Surviving spouses may only continue coverage through COBRA for 18 months.

June 30, 2021

NOTE 13 – POSTEMPLOYMENT (HEALTH INSURANCE)

BENEFITS - Continued

General Information about the OPEB Plan - Continued

Support Staff

- NYS ERS employees hired prior to 7/1/2017 must be at least age 55 with at least 10 years of service with the BOCES to be eligible for the BOCES postemployment health plan. Members hired on or after 7/1/2017 must be at least age 55 with at least 15 years of service with the BOCES to be eligible for the BOCES post-employment health plan.
- Plan: Rider 10
- All retirees who retire prior to 7/1/2017 are required to contribute 0% of the individual premium. All retirees who retire between 7/1/2017 and 6/30/2021 are required to contribute 5% of the individual plan premium amount. All retirees who retire on or after 7/1/2021 are required to contribute 10% of the individual plan premium amount.
- All spouses are required to contribute 75% of the difference between the individual and family premiums.
- Surviving spouses may only continue coverage through COBRA for 18 months.

Teachers

- NYS TRS employees must be at least age 55 with at least 10 years of service with the BOCES to be eligible for the BOCES postemployment health plan.
- Plan: Rider 10
- All retirees are required to contribute 0% of the individual premium.
- All spouses are required to contribute 75% of the difference between the individual and family premiums.
- Surviving spouses may only continue coverage through COBRA for 18 months.

June 30, 2021

NOTE 13 – POSTEMPLOYMENT (HEALTH INSURANCE)

BENEFITS - Continued

General Information about the OPEB Plan - Continued

The BOCES reimburses the full Medicare Part B amount for all retirees and dependents eligible for postemployment health insurance benefits. Surviving spouses do not receive reimbursements.

The BOCES recognizes the cost of providing health insurance annually as expenditures in the General Fund of the fund financial statements as payments are made. For the year ended June 30, 2021, the BOCES recognized \$5,746,823 for its share of insurance premiums for currently retired employees.

Total OPEB Liability

The BOCES has obtained an actuarial valuation report as of June 30, 2021 which indicates that the total liability for other postemployment benefits is \$278,813,365 which is reflected in the Statement of Net Position. The OPEB liability was measured as of July 1, 2020 and was determined by an actuarial valuation as of July 1, 2020.

Actuarial Assumptions and Other Inputs – The total OPEB liability in the July 1, 2020 actuarial valuation was determined using the following actuarial assumptions and other inputs, applied to all periods included in the measurement, unless otherwise specified:

Actuarial Methods and Assumptions

Measurement Date	07/01/20
Rate of Compensation Increase	3.00%
Inflation Rate	2.40%
Discount Rate	2.21%
Assumed Medical Trend Rates at June 30	
Health Care Cost Trend Rate Assumed for Next Fiscal Year	6.50%
Rate to Which the Cost Trend Rate is Assumed to Decline	
(the Ultimate Trend Rate)	4.04%
Fiscal Year that the Rate Reaches the Ultimate Trend Rate	2091

Additional Information

Actuarial Cost Method	Entry Age Normal
Amortization Method	Level Percentage
Amortization Period (in Years)	7.11
Method used to determine Actuarial Value of Assets	N/A

June 30, 2021

NOTE 13 – POSTEMPLOYMENT (HEALTH INSURANCE)

BENEFITS - Continued

Total OPEB Liability - Continued

The discount rate was based on the Bond Buyer Weekly 20-Bond Go Index as of July 1, 2020.

Mortality rates were based on the sex-distinct RPH-2014 Mortality Tables for employees and healthy annuitants, adjusted to 2006 with scale MP-2014, and then projected forward with scale MP-2020.

The actuarial assumptions used in the July 1, 2020 valuation were based on the results of an actuarial experience study for the period July 1, 2019 – June 30, 2020.

Changes in the Total OPEB Liability

\$ 211,310,261
6,489,325
7,528,898
(5,034,789)
10,275,126
53,620,922
(5,376,378)
67,503,104
\$ 278,813,365

Changes of assumptions and other inputs reflect a change in the discount rate from 3.50 percent on July 1, 2019 to 2.21 percent on July 1, 2020.

Sensitivity of the Total OPEB Liability to Changes in the Discount Rate – The following presents the total OPEB liability of the BOCES, as well as what the BOCES' total OPEB liability would be if it were calculated using a discount rate that is 1 percentage point lower (1.21 percent) or 1 percentage point higher (3.21 percent) than the current discount rate:

	1% Decrease	Discount Rate	1% Increase
	1.21%	2.21%	3.21%
Total OPEB Liability	\$ 335,685,881	\$ 278,813,365	\$ 234,318,716

June 30, 2021

NOTE 13 – POSTEMPLOYMENT (HEALTH INSURANCE)

BENEFITS - Continued

Changes in the Total OPEB Liability - Continued

Sensitivity of the Total OPEB Liability to Changes in the Healthcare Cost Trend Rates – The following presents the total OPEB liability of the BOCES, as well as what the BOCES' total OPEB liability would be if it were calculated using healthcare cost trend rates that are 1 percentage point lower (3.04 percent) or 1 percentage point higher (5.04 percent) than the current healthcare cost trend rate:

	1% Decrease		1% Increase
	Healthcare Cost	Healthcare Cost	Healthcare Cost
	Trend Rates	Trend Rates	Trend Rates
	(Trend Less 1%	(Trend	(Trend Plus 1%
	Decreasing to	Decreasing to	Decreasing to
	3.04%)	4.04%)	5.04%)
Total OPEB Liability	\$ 229,724,896	\$ 278,813,365	\$ 344,342,627

OPEB Expense and Deferred Outflows of Resources and Deferred Inflows of Resources Related to OPEB

For the year ended June 30, 2021, the BOCES recognized OPEB expense of \$7,932,661 June 30, 2021, the BOCES reported deferred outflows of resources and deferred inflows of resources related to OPEB from the following sources:

	Deferred	Deferred
	Outflows of	Inflows of
	Resources	Resources
Differences Between Expected and Actual Experience Changes of Assumptions or Other Inputs	\$ 10,395,600 47,160,687	\$ - 10,934,605
Benefit Payments Subsequent to the Measurement Date	6,362,587	
	\$ 63,918,874	\$ 10,934,605

June 30, 2021

NOTE 13 – POSTEMPLOYMENT (HEALTH INSURANCE)

BENEFITS - Continued

OPEB Expense and Deferred Outflows of Resources and Deferred Inflows of Resources Related to OPEB – Continued

BOCES benefit payments subsequent to the measurement date will be recognized as a reduction of the OPEB liability in the year ended June 30, 2022, if applicable. Amounts reported as deferred outflows of resources and deferred inflows of resources related to OPEB will be recognized in OPEB expense as follows:

Fiscal Year Ending June 30,

2022	\$ 5,311,814
2023	5,311,814
2024	7,685,875
2025	9,364,266
2026	8,972,581
2027 and Thereafter	 9,975,332
	\$ 46,621,682

NOTE 14 – RISK MANAGEMENT

General Information

The BOCES is exposed to various risks of loss related to torts, theft, damage, injuries, errors and omissions, natural disasters, and other risks. These risks are covered by commercial insurance purchased from independent third parties. Settled claims from these risks have not exceeded commercial insurance coverage for the past two years.

June 30, 2021

NOTE 14 – RISK MANAGEMENT - Continued

Consortiums and Self-Insured Plans

The BOCES participates in the St. Lawrence-Lewis Counties School District Healthcare Plan (Plan), a non-risk-retained public entity risk pool for its employee health and accident insurance coverage. The pool is operated for the benefit of 18 individual governmental units located within the pool's geographic area and is considered a self-sustaining risk pool that will provide coverage for its members up to \$1,000,000 per insured event. The pool obtains independent coverage for insured events in excess of the \$1,000,000 limit, and the BOCES has essentially transferred all related risk to the pool.

Plan members are subject to a supplemental assessment in the event of deficiencies. If the Plan's assets were to be exhausted, members would be responsible for the plan's liabilities. The Plan uses a reinsurance agreement to reduce its exposure to large losses on insured events. Reinsurance permits recovery of a portion of losses from the reinsurer, although it does not discharge the liability of the Plan as direct insurer of the risks reinsured. The Plan establishes a liability for both reported and unreported insured events, which includes estimates of both future payments of losses and related claim adjustment expenses. However, because actual claims costs depend on complex factors, the process used in computing claims liabilities does not necessarily result in an exact amount. Such claims are based on the ultimate cost of claims (including future claim adjustment expenses) that have been reported but not settled and claims that have been incurred but not reported. Adjustments to claims liabilities are charged or credited to expense in the periods in which they are made.

The Plan issues a publicly available financial report that includes financial statements and required supplementary information. That report may be obtained in writing: St. Lawrence-Lewis Counties School District Employee Medical Plan, Post Office Box 697, Canton, New York 13617.

The BOCES participates in the St. Lawrence-Lewis Counties School District Employees Workers' Compensation Plan, a risk-sharing pool, to insure Workers' Compensation claims. This is a public entity risk pool created under Article 5 of the Workers' Compensation Law to finance liability and risks related to Workers' Compensation claims. The BOCES' share of the liability for unbilled and open claims is \$-0-.

June 30, 2021

NOTE 15 – COMMITMENTS AND CONTINGENCIES

The BOCES has received grants, which are subject to audit by agencies of the state and federal governments. Such audits may result in disallowances and a request for a return of funds. Based on prior years' experience, the BOCES' administration believes disallowances, if any, will be immaterial.

NOTE 16 – LEASE OBLIGATIONS

The BOCES leases certain equipment, office space and personal property under the terms of various non-cancelable leases. Rental expense for the year ended June 30, 2021 was \$288,337.

Minimum annual rentals for each of the remaining years of the lease at June 30 are:

2022	\$ 261,850
2023	200,290
2024	107,229
2025	45,477
2026	 17,718
	\$ 632,564

NOTE 17 – RESTATEMENT OF FIDUCIARY NET POSITION

Due to the District's implementation of GASB Statement No. 84, *Fiduciary Activities*, a one-time prior-period adjustment of \$25,763,054 must be made to the beginning net position to reflect the transition to GASB 84. The Custodial Fund balance has been restated to account for the transfer of the assets of the St. Lawrence Lewis Counties School District Employees Medical Plan and Workers' Compensation Plan that were recorded in the Agency Fund in the prior year. The following details the change in the District's beginning of year Fiduciary Net Position:

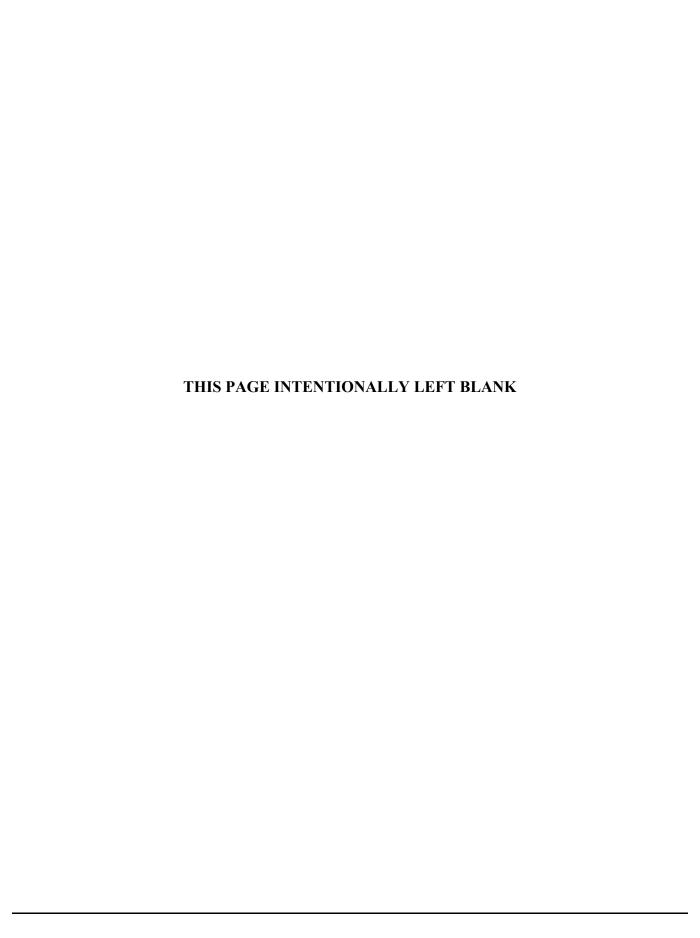
Fiduciary Net Position Beginning of Year, as Previously Stated	\$ -
Increase in Custodial Fund	 25,763,054
Fiduciary Net Position Beginning of Year, as Restated	\$ 25,763,054

SCHEDULE OF CHANGES IN THE BOCES' TOTAL OPEB LIABILITY AND RELATED RATIOS LAST FOUR FISCAL YEARS

Ended June 30, 2021

Total OPEB Liability		2021		2020		2019		2018
Service Cost	\$	6,489,325	\$	6,734,026	\$	6,113,323	\$	8,080,556
Interest		7,528,898		7,972,946		6,915,960		6,046,105
Changes of Benefit Terms		(5,034,789)		-		(164,648)		-
Difference between Expected and Actual Experience		10,275,126		-		2,892,449		-
Changes in Assumptions and Other Inputs		53,620,922		(172,047)		1,997,814		(28,400,816)
Benefit Payments		(5,376,378)		(5,019,834)		(3,912,746)		(3,672,669)
Net Change in Total OPEB Liability		67,503,104		9,515,091		13,842,152		(17,946,824)
Total OPEB Liability - Beginning		211,310,261		201,795,170		187,953,018		205,899,842
Total OPEB Liability - Ending	\$	278,813,365	\$	211,310,261	\$	201,795,170	\$	187,953,018
Covered Payroll	\$	28,412,691	\$	27,452,616	\$	23,043,383	\$	22,333,571
Total OPEB Liability as a Percentage of Covered Payroll	. 1	981.30%	1.15.1	769.73%	. 1	875.72%	1	841.57%

10 years of historical information will not be available upon implementation. An additional year of historical information will be added each year subsequent to the year of implementation until 10 years of historical data is available.



SCHEDULE OF REVENUES, EXPENDITURES, AND CHANGES IN FUND BALANCE – BUDGET (NON-GAAP) BASIS AND ACTUAL – GENERAL FUND

Year Ended June 30, 2021

DEVENIUM	Original Budget	Final Budget
Administration: 001 Occupational Instruction: 100-199 Instruction for Special Education: 200-299 Itinerant Services: 300-399 General Instruction: 400-499 Instructional Support: 500-599 Other Services: 600-699 Total Revenues	\$ 11,454,211 10,709,078 23,693,449 3,859,973 1,288,612 8,112,710 10,537,313 69,655,346	\$ 11,597,557 10,834,511 20,871,526 3,972,044 1,470,313 9,693,379 11,342,928 69,782,258
EXPENDITURES Administration: 001 Occupational Instruction: 100-199 Instruction for Special Education: 200-299 Itinerant Services: 300-399 General Instruction: 400-499 Instructional Support: 500-599 Other Services: 600-699	11,454,211 10,709,078 23,693,450 3,859,973 1,288,613 8,112,710 10,537,311	11,527,557 10,867,461 20,871,526 3,972,044 1,470,311 9,693,379 11,342,930
Total Expenditures OTHER FINANCING SOURCES (USES) Transfers to Other Funds Transfers from Other Funds Total Expenditures and Other Financing Sources (Uses)	69,655,346	69,745,208 (100,000) 62,950 69,782,258
OTHER CHANGES IN FUND BALANCE Refund of Surplus Unpaid Employee Benefit Accrued Liability Reserve for Unemployment Insurance Plus - Encumbrances, Ending Less - Encumbrances, Beginning Total Other Changes in Fund Balance Net Change in Fund Balance Fund Balance - Beginning of Year Fund Balance - End of Year	2,347,566 \$ 2,347,566	2,347,566 \$ 2,347,566

Note to Required Supplementary Information Budget Basis of Accounting: Budgets are adopted on the modified

	Actual		Var	al Budget iance with Actual
\$	11,597,557		\$	_
Ψ	10,834,511		Ψ	_
	20,871,526			_
	3,972,044			_
	1,470,313			-
	9,693,379			-
	11,342,928			-
	69,782,258		\$	-
		Year-End Encumbrances	Var Ac	al Budget iance with ctual and umbrances
	10,982,661	-	\$	544,896
	10,092,647	-		774,814
	20,121,383	-		750,143
	3,636,833	-		335,211
	1,322,961	-		147,350
	9,068,853	-		624,526
	10,853,584			489,346
	66,078,922		\$	3,666,286
	(100,000) 62,950 66,115,972 (3,666,286) (97,151) 1,232 - (3,762,205) (95,919)			
	2,347,566			

2,251,647

accrual basis of accounting consistent with accounting principles generally accepted in the United States of America.

SCHEDULE OF THE BOCES' PROPORTIONATE SHARE OF THE NET PENSION ASSET (LIABILITY) – NYSLRS PENSION PLAN LAST SEVEN FISCAL YEARS

Ended June 30, 2021

	2021	2020	2019		2018	2017	2016		2015
Teachers' Retirement System (TRS)									
BOCES' Proportion of the Net Pension Asset (Liability)	0.116244%	0.115271%	0.119098%		0.119893%	0.121264%	0.120681%		0.120734%
BOCES' Proportionate Share of the Net Pension Asset (Liability)	\$ (3,212,135)	\$ 2,994,748	\$ 2,153,611	\$	911,303	\$ (1,298,787)	\$ 12,534,884	\$	13,449,053
BOCES' Covered Payroll	\$ 19,751,351	\$ 19,346,224	\$ 19,403,963	\$	18,993,009	\$ 18,731,976	\$ 18,127,290	\$	17,849,204
BOCES' Proportionate Share of the Net Pension Asset (Liability) as a Percentage of its Covered Payroll	 16.26%	 15.48%	11.10%		4.80%	6.93%	69.15%		75.35%
Plan Fiduciary Net Position as a Percentage of the Total Pension Asset (Liability)	97.76%	102.17%	101.53%		100.66%	99.01%	110.46%		111.48%
Employees' Retirement System (ERS)									
BOCES' Proportion of the Net Pension Asset (Liability)	0.0315254%	0.0320241%	0.0322304%	(0.0297029%	0.0291552%	0.0285994%	(0.0283649%
BOCES' Proportionate Share of the Net Pension Asset (Liability)	\$ (31,391)	\$ (8,480,162)	\$ (2,283,625)	\$	(958,646)	\$ (2,739,484)	\$ (4,590,291)	\$	(958,236)
BOCES' Covered Payroll	\$ 8,837,209	\$ 8,500,249	\$ 8,087,520	\$	7,782,136	\$ 7,477,025	\$ 7,039,536	\$	7,410,545
BOCES' Proportionate Share of the Net Pension Asset (Liability) as a Percentage of its Covered Payroll	 0.36%	99.76%	28.24%		12.32%	36.64%	65.21%		12.93%
Plan Fiduciary Net Position as a Percentage of the Total Pension Asset (Liability)	99.95%	86.39%	96.27%		98.24%	94.70%	90.68%		97.95%

10 years of historical information will not be available upon implementation. An additional year of historical information will be added each year subsequent to the year of implementation until 10 years of historical data is available.

SCHEDULE OF THE BOCES' CONTRIBUTIONS – NYSLRS PENSION PLAN LAST SEVEN FISCAL YEARS

Ended June 30, 2021

	2021	2020	2019	2018	2017	2016	2015
Teachers' Retirement System (TRS)							
Contractually Required Contribution	\$ 1,748,103	\$ 2,043,352	\$ 1,901,178	\$ 2,226,686	\$ 2,481,242	\$ 3,177,819	\$ 2,898,081
Contributions in Relation to the Contractually Required Contribution	1,748,103	2,043,352	1,901,178	 2,226,686	 2,481,242	3,177,819	2,898,081
Contribution Deficiency (Excess)	\$ _	\$ -	\$ -	\$ -	\$ -	\$ 	\$ -
BOCES' Covered Payroll	\$ 19,751,351	\$ 19,346,224	\$ 19,403,963	\$ 18,993,009	\$ 18,731,976	\$ 18,127,290	\$ 17,849,204
Contributions as a Percentage of Covered Payroll	8.85%	10.56%	9.80%	11.72%	13.25%	17.53%	16.24%
Employees' Retirement System (ERS)							
Contractually Required Contribution	\$ 1,250,225	\$ 1,200,403	\$ 1,155,106	\$ 1,152,097	\$ 1,116,579	\$ 1,189,665	\$ 1,363,901
Contributions in Relation to the Contractually Required Contribution	1,250,225	1,200,403	1,155,106	1,152,097	1,116,579	1,189,665	1,363,901
Contribution Deficiency (Excess)	\$ 	\$ -	\$ -	\$ -	\$ 	\$ 	\$ -
BOCES' Covered Payroll	\$ 8,837,209	\$ 8,500,249	\$ 8,087,520	\$ 7,782,136	\$ 7,477,025	\$ 7,039,536	\$ 7,410,545
Contributions as a Percentage of Covered Payroll	14.15%	14.12%	14.28%	14.80%	14.93%	16.90%	18.40%

10 years of historical information will not be available upon implementation. An additional year of historical information will be added each year subsequent to the year of implementation until 10 years of historical data is available.

SCHEDULE OF CHANGE FROM ADOPTED BUDGET TO FINAL BUDGET – GENERAL FUND

Year Ended June 30, 2021

CHANGE FROM ADOPTED BUDGET TO FINAL BUDGET

Adopted Budget	\$ 69,655,346
Add: Prior Year's Encumbrances	
Original Budget	69,655,346
Budget Revision	 126,912
Final Budget	\$ 69,782,258
The Original Budget was Revised for the Following Programs:	
Budget Increases (Decreases)	
Administration	\$ 110,396
Occupational Instruction	158,383
Instruction for Special Education	(2,821,924)
Itinerant Services	112,071
General Instruction	181,698
Instructional Support	1,580,669
Other Services	805,619
Total Budget Increase	\$ 126,912

ANALYSIS OF ACCOUNT A431 SCHOOL DISTRICTS

JULY 1 - CREDIT BALANCE	\$ (4,485,390)
Debits:	
Billings to School Districts	68,697,572
Refund of Balances Due School Districts	4,485,390
Encumbrances - End of Year	
TOTAL DEBITS	73,182,962
Credits:	
Collection from School Districts	68,697,572
Adjustment - Credits to School Districts: Revenues in Excess of Expenditures	3,666,286
Encumbrance - Beginning of Year	
TOTAL CREDITS	 72,363,858
JUNE 30 - CREDIT BALANCE	\$ (3,666,286)

SCHEDULE OF CAPITAL PROJECTS FUND – PROJECT EXPENDITURES AND FINANCING RESOURCES

					Expenditures Methods of Financing												
Project Title	A _j	Original ppropriation	Aj	Revised oppropriation		Prior Year		Current Year		Total	τ	Jnexpended Balance	Proceeds of Obligations	State Aid	 Local Sources	Total	Fund Balance 6/30/2021
Future Project - CTE Renovation SATC #0012-011	\$	17,865,446	\$	17,865,446	\$	1,325,568	\$	12,546,084	\$	13,871,652	\$	3,993,794	\$ 17,913,993	\$ -	\$ 205,350	\$ 18,119,343	\$ 4,247,691
CTE Renovation NWT #0014-008		16,578,511		16,578,511		1,233,838		11,778,544		13,012,382		3,566,129	16,326,291		187,150	16,513,441	3,501,059
CTE Renovation SWT #0013-011		9,056,043		9,056,043		942,128		6,594,329		7,536,457		1,519,586	9,377,912		107,500	9,485,412	1,948,955
Future Project - CTE Storage		-		-				-		-		-	_		 1,168,449	1,168,449	1,168,449
Totals	\$	43,500,000	\$	43,500,000	\$	3,501,534	\$	30,918,957	\$	34,420,491	\$	9,079,509	\$ 43,618,196	\$ -	\$ 1,668,449	\$ 45,286,645	\$ 10,866,154

NET INVESTMENT IN CAPITAL ASSETS

Capital Assets, Net		\$ 59,842,598
Premium on Bonds Payable	\$ 6,185,876	
Short-Term Portion of Bonds Payable	1,885,000	
Long-Term Portion of Bonds Payable	43,590,000	
Less: Unspent Bond Proceeds	(10,866,154)	
Short-Term Portion of Installment Debt	287,861	
Long-Term Portion of Installment Debt	579,491	41,662,074
Net Investment in Capital Assets		\$ 18,180,524





INDEPENDENT AUDITOR'S REPORT ON INTERNAL CONTROL OVER FINANCIAL REPORTING AND ON COMPLIANCE AND OTHER MATTERS BASED ON AN AUDIT OF FINANCIAL STATEMENTS PERFORMED IN ACCORDANCE WITH GOVERNMENT AUDITING STANDARDS

BOARD OF EDUCATION ST. LAWRENCE LEWIS COUNTIES BOCES

We have audited, in accordance with the auditing standards of generally accepted in the United States of America and the standards applicable to financial audits contained in *Government Auditing Standards* issued by the Comptroller General of the United States, the financial statements of the governmental activities and each major fund of the St. Lawrence-Lewis Counties BOCES as of and for the year ended June 30, 2021, and the related notes to the financial statements, which collectively comprise the St. Lawrence-Lewis Counties BOCES's basic financial statements and have issued our report thereon dated October 15, 2021.

Internal Control over Financial Reporting

In planning and performing our audit of the financial statements, we considered St. Lawrence-Lewis Counties BOCES's internal control over financial reporting (internal control) as a basis for designing audit procedures that are appropriate in the circumstances for the purpose of expressing our opinions on the financial statements, but not for the purpose of expressing an opinion on the effectiveness of St. Lawrence-Lewis Counties BOCES's internal control. Accordingly, we do not express an opinion of the effectiveness of St. Lawrence-Lewis Counties BOCES's internal control.

A deficiency in internal control exists when the design or operation of a control does not allow management or employees, in the normal course of performing their assigned functions, to prevent, or detect and correct, misstatements on a timely basis. A material weakness is a deficiency, or a combination of deficiencies, in internal control such that there is reasonable possibility that a material misstatement of the entity's financial statements will not be prevented, or detected and corrected on a timely basis. A significant deficiency is a deficiency, or a combination of deficiencies, in internal control that is less severe than a material weakness, yet important enough to merit attention by those charged with governance.

Our consideration of internal control was for the limited purpose described in the first paragraph of this section and was not designed to identify all deficiencies in internal control that might be material weaknesses or significant deficiencies. Given these limitations, during our audit we did not identify any deficiencies in internal control that we consider to be material weaknesses. However, material weaknesses may exist that have not been identified.

Compliance and Other Matters

As part of obtaining reasonable assurance about whether St. Lawrence-Lewis Counties BOCES's financial statements are free from material misstatement, we performed tests of its compliance with certain provisions of laws, regulations, contracts, and grant agreements, noncompliance with which could have a direct and material effect on the determination of financial statements amounts. However, providing an opinion on compliance with those provisions was not an objective of our audit, and accordingly, we do not express such an opinion. The results of our tests disclosed no instances of noncompliance or other matters that are required to be reported under *Government Auditing Standards*.

Purpose of this Report

The purpose of this report is solely to describe the scope of our testing of internal control and compliance and the results of that testing, and not to provide an opinion on the effectiveness of the entity's internal control or on compliance. This report is an integral part of an audit performed in accordance with *Government Auditing Standards* in considering the entity's internal control and compliance. Accordingly, this communication is not suitable for any other purpose.

Bowers & Company

Watertown, New York October 15, 2021



CERTIFIED PUBLIC ACCOUNTANTS BUSINESS CONSULTANTS

INDEPENDENT AUDITOR'S REPORT ON COMPLIANCE FOR EACH MAJOR PROGRAM AND ON INTERNAL CONTROL OVER COMPLIANCE REQUIRED BY THE UNIFORM GUIDANCE

BOARD OF EDUCATION ST. LAWRENCE LEWIS COUNTIES BOCES

Report on Compliance for Each Major Federal Program

We have audited St. Lawrence Lewis Counties BOCES's compliance with the types of compliance requirements described in the OMB Compliance Supplement that could have a direct and material effect on each of St. Lawrence Lewis Counties BOCES's major federal programs for the year ended June 30, 2021. St. Lawrence Lewis Counties BOCES's major federal programs are identified in the summary of auditor's results section of the accompanying schedule of findings and questioned costs.

Management's Responsibility

Management is responsible for compliance with federal statutes, regulations, and the terms and conditions of its federal awards applicable to its federal programs.

Auditor's Responsibility

Our responsibility is to express an opinion on compliance for each of St. Lawrence Lewis Counties BOCES's major federal programs based on our audit of the types of compliance requirements referred to above. We conducted our audit of compliance in accordance with auditing standards generally accepted in the United States of America; the standards applicable to financial audits contained in Government Auditing Standards, issued by the Comptroller General of the United States; and the audit requirements of Title 2 U.S. Code of Federal Regulations Part 200, Uniform Administrative Requirements, Cost Principles, and Audit Requirements for Federal Awards (Uniform Guidance). Those standards and the Uniform Guidance require that we plan and perform the audit to obtain reasonable assurance about whether noncompliance with the types of compliance requirements referred to above that could have a direct and material effect on a major federal program occurred. An audit includes examining, on a test basis, evidence about St. Lawrence Lewis Counties BOCES's compliance with those requirements and performing such other procedures as we considered necessary in the circumstances.

We believe that our audit provides a reasonable basis for our opinion on compliance for each major federal program. However, our audit does not provide a legal determination of St. Lawrence Lewis Counties BOCES's compliance.

Opinion on Each Major Federal Program

In our opinion, St. Lawrence Lewis Counties BOCES complied, in all material respects, with the types of compliance requirements referred to above that could have a direct and material effect on each of its major federal programs for the year ended June 30, 2021.

Report on Internal Control over Compliance

Management of St. Lawrence Lewis Counties BOCES is responsible for establishing and maintaining effective internal control over compliance with the types of compliance requirements referred to above. In planning and performing our audit of compliance, we considered St. Lawrence Lewis Counties BOCES's internal control over compliance with the types of requirements that could have a direct and material effect on each major federal program to determine the auditing procedures that are appropriate in the circumstances for the purpose of expressing an opinion on compliance for each major federal program and to test and report on internal control over compliance in accordance with the Uniform Guidance, but not for the purpose of expressing an opinion on the effectiveness of internal control over compliance. Accordingly, we do not express an opinion on the effectiveness of St. Lawrence Lewis Counties BOCES's internal control over compliance.

A deficiency in internal control over compliance exists when the design or operation of a control over compliance does not allow management or employees, in the normal course of performing their assigned functions, to prevent, or detect and correct, noncompliance with a type of compliance requirement of a federal program on a timely basis. A material weakness in internal control over compliance is a deficiency, or combination of deficiencies, in internal control over compliance requirement of a federal program will not be prevented, or detected and corrected, on a timely basis. A significant deficiency in internal control over compliance is a deficiency, or a combination of deficiencies, in internal control over compliance with a type of compliance requirement of a federal program that is less severe than a material weakness in internal control over compliance, yet important enough to merit attention by those charged with governance.

Our consideration of internal control over compliance was for the limited purpose described in the first paragraph of this section and was not designed to identify all deficiencies in internal control over compliance that might be material weaknesses or significant deficiencies. We did not identify any deficiencies in internal control over compliance that we consider to be material weaknesses. However, material weaknesses may exist that have not been identified.

The purpose of this report on internal control over compliance is solely to describe the scope of our testing of internal control over compliance and the results of that testing based on the requirements of the Uniform Guidance. Accordingly, this report is not suitable for any other purpose.

Watertown, New York October 15, 2021

Bowers & Company

SCHEDULE OF EXPENDITURES OF FEDERAL AWARDS

Federal Grantor/Pass-through Grantor Program Title	Assistance Listing	Agency or Pass-Through Number	Total Federal Expenditures				
U.S. Department of Education							
Passed-Through NYS Education Department:							
Adult Education - Basic Grants to States:							
WIA, Title II, Adult Education & Literacy	84.002	2338-21-3170	\$	84,459			
WIA, Title II, Incarcerated	84.002	0138-21-2045		167,210			
Literacy Zone Initiative	84.002	2338-21-3244		120,156			
Total Adult Education - Basic Grants to States				371,825			
Education for Homeless Children and Youth:							
Homeless Children	84.196	0212-21-3085		51,330			
Homeless Children	84.196	0212-21-3086		54,857			
Homeless Children	84.196	0212-21-3087		49,298			
Homeless Children	84.196	0212-21-3088		56,374			
Homeless Children	84.196	0212-21-3089		55,572			
Total Education for Homeless Children and Youth				267,431			
Career and Technical Education - Basic Grants to States							
(Perkins V)	84.048	8000-21-0015		151,665			
Total Passed-Through NYS Education Department				790,921			
Total Federal Awards Expended			\$	790,921			

NOTES TO SCHEDULE OF EXPENDITURES OF FEDERAL AWARDS June 30, 2021

NOTE 1 – SUMMARY OF SIGNIFICANT ACCOUNTING POLICIES

The accompanying Schedule of Expenditures of Federal Awards presents the activity of federal award programs administered by the BOCES, which is described in Note 1 to the BOCES' accompanying financial statements, using the modified accrual basis of accounting. Therefore, some amounts presented in this schedule may differ from amounts presented in, or used in the preparation of, the financial statements. Federal awards that are included in the schedule may be received directly from federal agencies, as well as federal awards that are passed through from other government agencies.

The information in the Schedule is presented in accordance with the requirements of Title 2 U.S. Code of Federal Regulations (CFR) part 200, Uniform Administrative Requirements, Cost Principles and Audit Requirements for Federal Awards (Uniform Guidance).

Expenditures reported on the Schedule are reported on the modified accrual basis of accounting. The amounts reported as federal expenditures were obtained from the federal financial reports for the applicable programs and periods. The amounts reported in these reports are prepared from records maintained for each program, which are reconciled with the BOCES' financial reporting system.

Indirect costs may be included in the reported expenditures, to the extent that they are included in the federal financial reports used as the source of the data presented. The BOCES has elected to use the 10 percent de minimis indirect cost rate allowed under the Uniform Guidance.

Matching costs (the BOCES' share of certain program costs) are not included in the reported expenditures.

NOTE 2 – SUBRECIPIENTS

No amounts were provided to subrecipients.

NOTES TO SCHEDULE OF EXPENDITURES OF FEDERAL AWARDS

T		20	` ^	1 (1)	1
1	une	41	1	711	<i>,</i>
J	unc	\mathcal{I}	J, 4	-0	4 1

|--|

No insurance is carried specifically to cover equipment purchased with federal funds. Any equipment purchased with federal funds has only a nominal value and is covered by the BOCES' casualty insurance policies.

There were no loans or loan guarantees outstanding at year-end.

SCHEDULE OF FINDINGS AND QUESTIONED COSTS

June 30, 2021

NOTE A – SUMMARY OF AUDITOR'S RESULTS

- 1. The auditor's report expresses an unmodified opinion on the basic financial statements of St. Lawrence Lewis Counties BOCES.
- 2. No significant deficiencies were disclosed during the audit of the basic financial statements of St. Lawrence Lewis Counties BOCES.
- 3. No instances of noncompliance material to the financial statements of St. Lawrence Lewis Counties BOCES, which would be required to be reported in accordance with *Government Auditing Standards*, were disclosed during the audit.
- 4. No significant deficiencies or material weaknesses in internal control over major programs were disclosed during the audit of the major federal award programs of St. Lawrence Lewis Counties BOCES.
- 5. The auditor's report on compliance for the major federal award programs for St. Lawrence Lewis Counties BOCES expresses an unmodified opinion on all major federal programs.
- 6. There were no audit findings required to be reported in accordance with 2 CFR Section 200.516(a) related to the major federal award programs for St. Lawrence Lewis Counties BOCES.
- 7. The programs tested as a major program includes:

U.S Department of Education

Passed Through New York State Education Department:

Adult Education - Basic Grants to States:

WIA, Title II, Adult Education & Literacy	84.002
WIA, Title II, Incarcerated	84.002
Literacy Zone Initiative	84.002

- 8. The threshold for distinguishing between Type A and B programs was \$750,000.
- 9. St. Lawrence Lewis Counties BOCES was determined NOT to be a low-risk auditee.

SCHEDULE OF FINDINGS AND QUESTIONED COSTS

June 30, 2021

NOTE B – FINDINGS – FINANCIAL STATEMENT AUDIT

There were no findings to report.

NOTE C – FINDINGS AND QUESTIONED COSTS – MAJOR FEDERAL AWARD PROGRAMS AUDIT

There were no findings to report.



October 15, 2021

To the President and Members of the Board of Education of the St. Lawrence Lewis Counties BOCES

We have audited the financial statements of the governmental activities, and each major fund of St. Lawrence Lewis Counties BOCES for the year ended June 30, 2021. Professional standards require that we provide you with information about our responsibilities under generally accepted auditing standards, *Government Auditing Standards* and the Uniform Guidance, as well as certain information related to the planned scope and timing of our audit. We have communicated such information in our letter to you dated June 1, 2021. Professional standards also require that we communicate to you the following information related to our audit.

Significant Audit Matters

Qualitative Aspects of Accounting Practices

Management is responsible for the selection and use of appropriate accounting policies. The significant accounting policies used by St. Lawrence Lewis Counties BOCES are described in Note 1 to the financial statements. As described in Note 3 to the financial statements, the St. Lawrence Lewis Counties BOCES changed accounting policies related to fiduciary activities by adopting Statement of Governmental Accounting Standards (GASB Statement) No. 84, Fiduciary Activities, in 2021. Also during the year, significant amounts of building improvement bonds were in-substance defeased through the issuance of advance refunding bonds thru DASNY. accordance with GASB Statement No. 23, Accounting and Financial Reporting for Refundings of Debt Reported by Proprietary Activities, the difference between the amount placed in escrow to repay the refunded bonds and the carrying amount of the refunded bonds is normally deferred and amortized as a component of interest expense over the remaining life of the refunded bonds. However, the deferred amount on refunding was \$20 and deemed immaterial therefore no deferred amount is reported on the government-wide financials. We noted no transactions entered into by St. Lawrence Lewis Counties BOCES during the year for which there is a lack of authoritative guidance or consensus. All significant transactions have been recognized in the financial statements in the proper period.

Accounting estimates are an integral part of the financial statements prepared by management and are based on management's knowledge and experience about past and current events and assumptions about future events. Certain accounting estimates are particularly sensitive because of their significance to the financial statements and because of the possibility that future events affecting them may differ significantly from those expected. The most sensitive estimates affecting the financial statement were:

Management's estimate of the depreciation is based on economic useful lives of capital asset classes.

Management estimates actuarial assumptions that are used to determine pension asset (liabilities) and annual pension cost for the year in accordance with GASB Statement No. 68.

Management estimates actuarial assumptions that are used to determine annual postretirement cost for the year in accordance with GASB Statement No. 75.

We have evaluated the key factors and assumptions used to develop the estimates in determining that they are reasonable in relation to the financial statements taken as a whole.

The financial statement disclosures are neutral, consistent, and clear.

Difficulties Encountered in Performing the Audit

We encountered no significant difficulties in dealing with management in performing and completing our audit.

Corrected and Uncorrected Misstatements

Professional standards require us to accumulate all known and likely misstatements identified during the audit, other than those that are clearly trivial, and communicate them to the appropriate level of management. Management has corrected all such misstatements. The attached material misstatements detected as a result of audit procedures were corrected by management.

Disagreements with Management

For purposes of this letter, a disagreement with management is a financial accounting, reporting, or auditing matter, whether or not resolved to our satisfaction, that could be significant to the financial statements or the auditor's report. We are pleased to report that no such disagreements arose during the course of our audit.

Management Representations

We have requested certain representations from management that are included in the management representation letter dated October 15, 2021.

Management Consultations with Other Independent Accountants

In some cases, management may decide to consult with other accountants about auditing and accounting matters, similar to obtaining a "second opinion" on certain situations. If a consultation involves application of an accounting principle to St. Lawrence Lewis Counties BOCES' financial statements or a determination of the type of auditor's opinion that may be expressed on those statements, our professional standards require the consulting accountant to check with us to determine that the consultant has all the relevant facts. To our knowledge, there were no such consultations with other accountants.

Other Audit Findings or Issues

We generally discuss a variety of matters, including the application of accounting principles and auditing standards, with management each year prior to retention as St. Lawrence Lewis Counties BOCES' auditors. However, these discussions occurred in the normal course of our professional relationship and our responses were not a condition to our retention.

Other Matters

We applied certain limited procedures to Management's Discussion and Analysis, Schedule of Changes in the BOCES' Total OPEB Liability and Related Ratios, Schedule of Revenues, Expenditures, and Changes in Fund Balance – Budget (Non-GAAP Basis) and Actual – General Fund, Schedule of BOCES' Proportionate Share of the Net Pension Asset (Liability) – NYSLRS Pension Plan, and the Schedule of the BOCES' Contributions – NYSLRS Pension Plan, which are required supplementary information (RSI) that supplements the basic financial statements. Our procedures consisted of inquiries of management regarding the methods of preparing the information and comparing the information for consistency with management's responses to our inquiries, the basic financial statements, and other knowledge we obtained during our audit of the basic financial statements. We did not audit the RSI and do not express an opinion or provide any assurance on the RSI.

We were engaged to report on Schedule of Change from Adopted Budget to Final Budget – General Fund, Analysis of Account A431 School Districts, Schedule of Capital Projects Fund – Project Expenditures and Financing Resources, and Net Investment in Capital Assets, which accompany the financial statements but are not RSI. With respect to this supplementary information, we made certain inquiries of management and evaluated the form, content, and methods of preparing the information to determine that the information complies with accounting principles generally accepted in the United States of America, the method of preparing it has not changed from the prior period, and the information is appropriate and complete in relation to our audit of the financial statements. We compared and reconciled the supplementary information to the underlying accounting records used to prepare the financial statements or to the financial statements themselves.

Restriction on Use

This information is intended solely for the information and use of the Board of Education and management of St. Lawrence Lewis Counties BOCES and is not intended to be, and should not be, used by anyone other than these specified parties.

Very truly yours,

Bowers & Company

Material Misstatements Corrected by Management

Governmental Funds

Special Aid Fund

Adjusting Journal Entries JE # 1 To roll fund balance	F 909		
F00917-00 Unassigned Fund Balance		223,831.00	
F0904.140-2770-000 Unclassified Revenues			223,831.00
Total		223,831.00	223,831.00
Adjusting Journal Entries JE # 2 To recognize PY deferred inflows as CY revenue	F 909		
F00917-00 Unassigned Fund Balance		435,630.00	
F0822.200 Employment Prep. Education Aid		.00,000.00	186,213.00
F0841.200 Other State Aid			19,794.00
F0856.200 Other State Aid			7,811.00
F0867.200 Other State Aid			14,738.00
F0886.200 Other State Aid			15,432.00
F0931.200 Workforce Enforcement Act			6,114.00
F0938.190 Other State Aid			1,185.00
F0938.190 Other State Aid			182,282.00
F0943.200 Other State Aid			2,061.00
Total	_	435,630.00	435,630.00
Capital Projects Fund:			
Adjusting Journal Entries JE # 2 TO RECORD ACTIVITY IN 2011 DEBT SERVICE ACCOUNTS AND	H452.0 & 452.1		
TRANSFER TO REFUNDING ACCOUNT TRANSFER 0751,9991.1 Payments to escrow agent refunding		289,210.00	
0751.9991.1 Payments to escrow agent refunding 750.451-2401-000-21 Interest and Earnings		15,000.00	
00452-00 Invstmnt in Sec, 2011 CF		13,000.00	15,223.00
00452-01 INVSTMT, 2011DS RESERVE			284,241.00
750.450-2401-000-20 Interest and Earnings			4,746.00
Total		304,210.00	304,210.00
Adjusting Journal Entries JE # 4 To record 2021 refunding bond activity	H-05.23.0		
0751.9991.1 Payments to escrow agent refunding		3,555,810.00	
750.1380.4 Fiscal Agent fees 2021 refunding		401,772.00	
0750.5791 Proceeds of refunding bonds		,	3,415,000.00
750.2710 Premium on bond issuance			542,582.00
Total		3,957,582.00	3,957,582.00

Material Misstatements Corrected by Management - Continued

Capital Projects Fund - Continued:

cupitus 2 i oje				
Adjusting Journal to record activity spe	Entries JE # 5 ecific to 2020A bonding	H05.22.1		
00452-06 00452-07 750.1380.41 750.451-2770-000-2 0750.5791.1 750.2710.1	iNVESTMT, 2020A Construction account iNVESTMT, 2020A Debt Service account Fiscal agent fees 2020A 21 Financing fr oth Local Source Proceeds from debt -2020A Premium , 2020A		15,750.00 102.00 426,460.00 21,490,738.00	18,980,000.00 2,947,213.00
750.450-2401-000-2 Total	20 Interest and Earnings		21,933,050.00	5,837.00 21,933,050.00
Adjusting Journal To record activity fo	Entries JE#6 r 2020B bond issuance	H05.21.1		
0750.5791.2 750.2710.2	Investment, 2020B Construction Fund Fiscal agent fees 2020B 21 Financing fr oth Local Source Proceeds from debt -2020B Premium, 2020B		14,084,707.00 414,413.00 8,027,000.00	19,655,000.00 2,837,907.00 33,213.00
Total	o mercer and Lammige		22,526,120.00	22,526,120.00
Fiduciary Fu	<u>ınd</u>			
Custodial Fu	nd			
Adjusting Journal En		TA-01.17		
TC1935.0	Claims Paid		63,536,178.00	
TC1935.1	Other Related Deductions		6,244,427.00	
TC923	Restricted Net Position		8,278,236.00	
TC2770.0	Premiums from Districts			72,374,287.00
TC2770.1 Total	Other Related Additions		78,058,841.00	5,684,554.00 78,058,841.00
Total			70,030,041.00	70,030,041.00
Adjusting Journal En To move liablities to ne				
TA689-FL	FLEX		98,628.00	
TA689-HC	Healthcare		29,104,918.00	
TA689-WC	Workers Compensation		4,837,744.00	
TC923	Restricted Net Position		24 044 200 00	34,041,290.00
Total		-	34,041,290.00	34,041,290.00
Government To record retainage	-Wide e payable on BOCES-Wide statements			
Cons	struction-in-Process		1,550,989.00	
	ninage Payable		.,===,000.00	1,550,989.00
Total	- •		1,550,989.00	1,550,989.00

Non-Current Governmental Assets:

Adjusting Journa To reduce net pens		RP 03.03		
K00159 K00108 Total	Total Non-Current Governmental Assets Net Pension Asset - TRS		2,994,748.00 2,994,748.00	2,994,748.00 2,994,748.00
Adjusting Journa To record change i	I Entries JE # 3 in deferred outflows	RP 03		
K00496 K00496.1 K00159 Total	Deferred Outflows of Resources - TRS Deferred Outflows of Resources- ERS Total Non-Current Governmental Assets		1,157,034.00 5,182,288.00 6,339,322.00	6,339,322.00 6,339,322.00
Adjusting Journa To record OBEB de		RP 03.06		
K00496.2 K00159 Total	Deferred Outflows of Resources - OPEB Total Non-Current Governmental Assets		55,147,725.00 55,147,725.00	55,147,725.00 55,147,725.00

Material Misstatements Corrected by Management - Continued

Non-Current Governmental Liabilities:

Adjusting Journa	I Entries JE # 1	RP 03		
To record net pens	sion liability and deferred outflows			
W00129 W00638	Total Non-Current Governmental Liabilities Net Pension Liability		18,305,481.00	3,243,526.00
W00697	Deferred Inflows of Resources - TRS			1,682,881.00
W00697.1	Deferred Inflows - ERS			13,379,074.00
Total			18,305,481.00	18,305,481.00
Adjusting Journa To record OPEB C	I Entries JE # 4 Obligation and deferred inflows	RP 03.06		
W00129	Total Non-Current Governmental Liabilities		289,747,970.00	
W00689	OPEB Obligation-GASB 75		, ,-	278,813,365.00
W00697.2	Deferred Inflow of Resources -OPEB			10,934,605.00
Total			289,747,970.00	289,747,970.00